

# Highlights



**Passt immer!** 

**MI HERTH BUSS** 

# "Real-life" implemented improvement process

We, the management are committed to the TQM concept, because we value the trust our customers place in us and want to maintain it in the long term.

We see our relationship with our customers as a partnership which must be constantly improved. As a result, we continuously check even established processes for opportunities for improvement.

> Qualitätsmanagement Qualitätsmanagement Verifizierung Anlage XIX StVZO

And not because anyone is forcing us to do so, because we have met the criteria for the ISO certification for a long time.

Instead, we are motivated by the chance to achieve even better results in our work together and to help our customers to increase their competitiveness and hence secure their long-term success.

That is what we call a "real-life implemented improvement process", and it is also what our many long-term customers especially appreciate about their cooperation with Herth+Buss.

### We are certified according to:

- ISO 9001:2015 Quality management
- VDA 6.2 Quality management
- StVZO Verification









































# Content

	Installation	4 - 47	1
111	Tools	48 - 75	2
To the state of th	Electrics	76 - 81	3
<b>COS</b>	Lighting	82 - 89	4

# Installation

Adapter, fuse	40
Assortment, cable ties	10
Assortment, fasteners	7
Assortment, hose connectors	43
Assortment, plug housings	32
Assortment, repair cable	16
Assortment, spacer	44
Base Plate, trailer hitch	20
Battery Post Clamp	25 - 26
Cable Connector Kit	11
Cable Repair Set, air flow meter	13 - 14
Cable Repair Set, EGR valve	14
Cable Repair Set, air flow meter	12 14
Cable Repair Set, tail light	13 - 14
Charge Cable, electric vehicle	27
Connector Cable, camshaft sensor	15
Corrugated Pipe	29
Electric Cable	8 - 10
Fuel Hose	28
Fuse	33 - 34
Fuse Holder	38 - 40
Fuse Kit	35 - 37
Jumper Cables	24 - 25
Plug	19 - 21
Plug Connector	21 - 23
Plug Housing Set	30 - 31
Repair set, negative pressure line	42
Repair set, pressure line	43
Repair Set, wash water line	41
Screw	26
Socket	18 - 22
Socket Adapter	19 - 27
Wall Mounting, cable spool	10
Wall Mounting, fuel lines	28

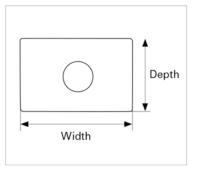
### **» ATTACHMENT PARTS**

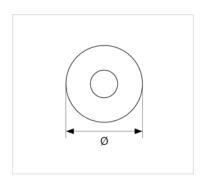
### Effortless fixing!

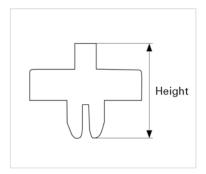
There are different clips for many areas on the vehicle which secure the connection between the body and panelling, for example on panelling in the boot, in the vehicle's interior, such as the door panelling, in the engine bay, clips for sidebars etc. The product group Attachment parts offers an extensive range, which includes clips, blind rivets, retaining clips, expanding rivets, screws and other fixing parts. We also offer various assortments. Depending on the equipment variant, these contain up to 240 parts and fit vehicles from BMW, Mercedes-Benz, VAG, Ford or Vauxhall (Opel).

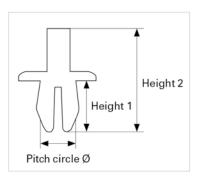
width, height and depth, diameter and pitch circle diameter, amongst other things. This is shown in the catalogue as follows.

**Dimension specifications** The dimensions of our body fasteners are specified for the











### Assortment, fasteners

Version:

VAG Mercedes-Benz



	Quanti- ty	DU	Article no.
	185	1	54267001
Content		QU	
Assortment Box		1	99994507
Blind Rivet		10	50267064
Clip		10	50267047
		10	50267050
		10	50267059
		10	50267060
		10	50267062
		10	50267066
Expanding Rivet		20	50267014
		10	50267038
Grommet		10	50267026
Holding Bracket		10	50267044
		10	50267069
		25	50267140
Screw		10	50267057
		10	50267065
		10	50267067
Accessories	see	DU	
Frame, assortment box HandyBox	Katalog04	1	99994532
Mounting Wedge	Page 51	1	95926000

### Assortment, fasteners



Version:

VAG BMW Opel Peugeot Mercedes-Benz

	Quanti ty	DU	Article no.
	240	1	54267002
Content		QU	
Assortment Box		1	99994507
Clip		10	50267007
		10	50267037
		10	50267048
		10	50267081
		10	50267083
		10	50267084
		10	50267086
		10	50267087
		10	50267088
		10	50267143
		10	50267145
		10	50267148
Expanding Rivet		10	50267001
		20	50267017
		10	50267038
		10	50267041
		10	50267042
		10	50267080
		10	50267082
		10	50267085
		10	50267144
		10	50267146
		10	50267147
Accessories	see	DU	
Frame, assortment box HandyBox	Katalog04	1	99994532
Mounting Wedge	Page 51	1	95926000





### FLY

### **Electric Cable**

Material: Temperature range: DIN / ISO: PVC -40 to +70 °C 6722



Conductor Number conductor	Packing Type	Wire cross section mm²	Cable Core Colou	r QU	DU	Article no.
1	Coil	1 x 0,75	•	Metre	100	51274206000
				Metre	100	51274206005
		1 x 1,0	•	Metre	100	51274207000
				Metre	100	51274207005
		1 x 1,5		Metre	100	51274208005
			•	Metre	100	51274208000
	1 x 2,5		Metre	50	51274209000	
				Metre	50	51274209005
		1 x 4,0	•	Metre	25	51274210000
				Metre	25	51274210005
Accessories				ee	DU	
Wall Mounting, c	able spool		P	age 10	1	51274200

### **FLYY**

### **Electric Cable**



Conductor Number conductor	Wire cross section mm <sup>2</sup>	Packing Type	Cable Core Colour	Colour		QU	DU	Article no.
2	2 x 1,5	Coil		Metre		25	51274248000	
Accessories					see	•	DU	
Wall Mounting, cable spool					Pag	ge 10	1	51274200

### **XYFAZ**

### **Electric Cable**



 Material:
 PVC
 DIN / ISO:
 6722

 Temperature range:
 -40 to +70 °C

Conductor Number conductor	Wire cross section mm²	Packing Type	Cable Core Colour	r QU	DU	Article no.
2	2 x 0,75	Coil		Metre	50	51274227
Accessories					DU	
Wall Mounting, cable spool				age 10	1	51274200

#### **Electric Cable**

Material: Silicone Surface: Tin-plated Temperature range: -40 to +180 °C





Extremely flexible electric cable with very fine diameter of the individual copper strands and highly elastic silicone insulation. Also in use in the Herth+Buss RepCab.

Conductor Number conductor	Lengt h m	Packing Type	Wire cross section mm <sup>2</sup>	Cable Core Colour	DU	Article no.
1		Blister Pack	1 x 0,5	•	1	51275505000
	Tuok		$\bigcirc$	1	51275505002	
				1	51275505005	
		1 x 0,75	•	1	51275506000	
			$\bigcirc$	1	51275506002	
				1	51275506005	
		1 x 1,5	$\bigcirc$	1	51275508002	
					1	51275508005
			1 x 2,5	•	1	51275509000
				1	51275509005	
			1 x 4,0	•	1	51275510000
					1 _	51275510005

### **FLRYY**

### **Electric Cable**




Cable ID:	FLRYY	Temperature range:	-40 to +70 °C
Material:	PVC	DIN / ISO:	6722


Conductor Number conductor	Wire cross section mm <sup>2</sup>	Packing Type	Cable Core Colour		QU	DU	Article no.
8	7 x 1,0	Ring	$\bigcirc \bigcirc \bigcirc \bigcirc \bigcirc \bigcirc \bigcirc \bigcirc \bigcirc \bigcirc \bigcirc$	UEV	Metre	50	51275608000
	1 x 1,5		0				

### **FLYY**

### **Electric Cable**

Cable ID: FLYY Material: PVC Temperature range: DIN / ISO:











### **FLRY-A**

### **Electric Cable**

Material: Temperature range: DIN / ISO: PVC -40 to +105 °C 6722



1 x 0,35	e no.
1 x 0,5	1903000
Metre 100 <b>51274</b>	1904000
	1905002
	1905000
Accessories see DU	
Wall Mounting, cable spool Page 10 1 512742	200

### Wall Mounting, cable spool

An empty cable wall mount with body fasteners for up to five coils.



**WxHxD**: 616 x 150 x 155 mm



DU	Article no.	
1	51274200	

### Assortment, cable ties

Material: Temperature range: Inspection Tag: Polyamid 6.6 -40 to +85 °C UL94 V2



		Quanti- ty	DU	Article no.
	EV	700	1	50266070
Content		Colour	QU	
CableTie			100	50266001
		$\bigcirc$	100	50266002
			100	50266003
			100	50266004
			100	50266490
			100	50266491
			100	50266492
Accessories	se	ee	DU	
Cable Tie Pliers	Ka	atalog08	1	90942365

### **Cable Connector Kit**



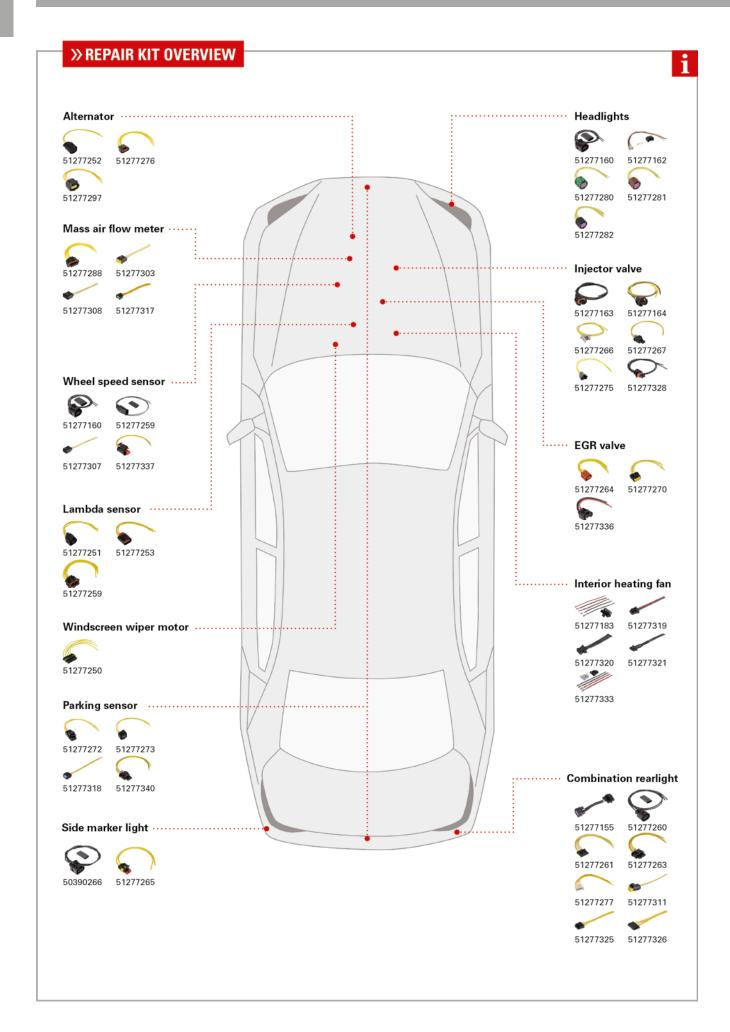


Design: Sealed Version Info: with gel filling Corrosion resistant

Plug Type			Qua ty	nti-	DU		Article no.
T-Union		UEW	30		1		50252595066
Content	Number of Poles terminal	Cab		Cole	our	QU	
Cable Connector	2	to 1	,5			10	50252590
	3	to 1	,7			10	50252591
	3	to 3	,8			10	50252592







### RepCon

Cable Repair Set, tail light



Number of Poles: 4 terminal Info: with socket housing Temperature range: -25 to +140 °C with pipe

Cable Length mm	Cable Cross Section mm <sup>2</sup>	Manufacturer Restriction	Version	Connector	DU	Article no.
175	1	Alfa Romeo Fiat	147 Punto Punto Evo Grande Punto	4445 1117	1	51277254
Accessorie	see	DU				
Squeeze Connector Crimpseal II				Katalog04	50	50252552

### RepCon

Cable Repair Set, tail light



Number of Poles: 5 terminal Info: with socket housing Temperature range: -25 to +140 °C with pipe

Cable Length mm	Cable Cross Section mm <sup>2</sup>	Manufacturer Restriction	Version	Connector	DU	Article no.
175	1	Fiat	Panda Panda Van Punto Punto Van Stilo Stilo Multi Wagon	**************************************	1	51277277
Accessorie	es			see	DU	
Squeeze Connector Crimpseal II				Katalog04	50	50252552

### RepCon

Cable Repair Set, tail light



Number of Poles: 6 terminal Info: with socket housing Temperature range: -25 to +140 °C with pipe

Cable Length mm	Cable Cross Section mm <sup>2</sup>	Manufacturer Restriction	Connector	DU	Article no.
175	1	Citroen Fiat Peugeot	222227	1	51277255
Accessories			see	DU	
Squeeze Connector Crimpseal II			Katalog04	50	50252552

### RepCon

Cable Repair Set, air flow meter



Number of Poles: 6 terminal Info: with socket housing Temperature range: -25 to +140 °C with seal with pipe

Cable Length mm	Cable Cross Section mm <sup>2</sup>	Manufacturer Restriction	Connector	DU	Article no.
175	0,5	Citroen Fiat Peugeot		1	51277253
Accessories	see	DU			
Squeeze Connector Crimpseal II			Katalog04	50	50252552





### RepCon

Cable Repair Set, tail light



Number of Poles:	6 terminal	Info:	with socket housing
Temperature range:	-25 to +140 °C		with pipe

Cable Length mm	Cable Cross Section mm <sup>2</sup>	Manufacturer Restriction	Connector	DU	Article no.
250	0,75 to 1	Fiat Lada Dacia Citroen Peugeot Renault		1	51277261
Accessories			see	DU	
Squeeze Conr Crimpseal II	nector		Katalog04	50	50252552

### RepCon

Cable Repair Set, EGR valve Cable Repair Set, air flow meter



Number of Poles: 6 terminal Info: with socket housing Temperature range: -25 to +140 °C with pipe

Cable Length mm	Cable Cross Section mm <sup>2</sup>	Manufacturer Restriction	Connector	DU	Article no.
200	0,5	Nissan Opel Renault		1	51277317
Accessories			see	DU	
Squeeze Connector Crimpseal II			Katalog04	50	50252552

### RepCon

Cable Repair Set, air flow meter



Number of Poles: 5 terminal Info: with gaskets/seals
Temperature range: -25 to +140 °C with socket housing
with pipe

Cable Length mm	Cable Cross Section mm <sup>2</sup>	Manufacturer Restriction	Connector	DU	Article no.
200	0,75	Alfa Romeo Citroen Fiat Lancia Nissan Opel Peugeot Suzuki Volvo		1	51277288
Accessories			see	DU	
Squeeze Con Crimpseal II	nector		Katalog04	50	50252552

### RepCon

Cable Repair Set, tail light



Number of Poles:7 terminalInfo:with socket housingTemperature range:-25 to +140 °Cwith pipe

Cable Length mm	Cable Cross Section mm <sup>2</sup>	Manufacturer Restriction	Version	Connector	DU	Article no.
200	1	Mercedes-Benz	C-class CLC- class CLS E-class GLK- class S-class	<u></u>	1	51277289
Accessorie	s			see	DU	
Squeeze Connector Crimpseal II				Katalog04	50	50252552

### Connector Cable, camshaft sensor







Oil leaking from the camshaft sensor plug is a familiar problem on Mercedes-Benz petrol engines. The fault is design-related and cannot be rectified in the long term by replacing the sensor. Due to the capillary effect, the oil can infiltrate the harness to reach the control unit and eventually cause electronic failure and damage to individual parts. Such damage can be prevented with the Herth+Buss oil- stop cable. Fine copper sleeves have been incorporated into both lines of the oil-stop cable in order to prevent the oil from spreading. These have

Number of Poles: 2 terminal Temperature range: -25 to +125 °C subsequently also been wrapped in heatshrink tubing. We recommend installing one oil-stop cable on every M111 (engine code), two on every M271 and as many as four on every M272 (V6).

How long does it take to fit the oil-stop cable? Fitting it will take a maximum of five minutes. Detach the harness from the sensor before inserting the oil- stop cable from Herth+Buss between the connection on the sensor and the old harness.

Info: with gaskets/seals with cable ties

with copper casing with protection hose

Cable Length mm	Cable Cross Section mm <sup>2</sup>	Manufacturer Restriction	Connector	DU	Article no.
110	1	Mercedes-Benz	ioot 🚱	1	51277300







### RepLine

### Assortment, repair cable

Info:

with gaskets/seals with shrink squeeze connec-







Cable Length mm	Manufacturer Restricti	on		DU	Article no.
300	BMW Mercedes-Benz Opel VAG			1	54277001
Content		Diameter mm	Colour	QU	
Assortment Box				1	99994523
Foam Insert, assortment box				1	99994540
Repair Cable RepLine (AMPTyco JPT   AMI	PTyco MCP 2,8)			5	51277220
Repair Cable RepLine (AMPTyco JPT)				5	51277203
				5	51277216
Repair Cable RepLine (AMPTyco MCON 1,2)				5	51277228
Repair Cable RepLine (AMPTyco MCP 1,5)				5	51277214
				5	51277215
Repair Cable RepLine (AMPTyco MCP 2,8)				5	51277217
Repair Cable RepLine (AMPTyco MCP 6,3)				5	51277221
Repair Cable RepLine (AMPTyco MQS)				5	51277207
				5	51277211
Repair Cable RepLine (AMPTyco MT II   AM	1PTyco MCP 1,5)			5	51277213
Repair Cable RepLine (AMPTyco MT II)				5	51277209
Repair Cable RepLine (AMPTyco SPT   AMI Tyco MCP 4,8)	PTyco MCP 6,3   AMP			5	51277225
Repair Cable RepLine (AMPTyco SPT)				5	51277223
Repair Cable RepLine (Delphi Ducon 0,8 F)				5	51277201
Sealing-/Protection Plugs ELA (AMPTyco ELA 3,6)		3,9	0	50	50282039
Sealing-/Protection Plugs ELA (AMPTyco ELA 4)		4,7	•	50	50282085
Sealing-/Protection Plugs ELA (AMPTyco ELA 5,2)		5,5 to 5,8		50	50282081
Sealing-/Protection Plugs ELA (AMPTyco ELA 5,4)		5,9 to 6,3		50	50282058
Sealing-/Protection Plugs ELA (AMPTyco ELA 7,2)		7,9 to 8,2	0	50	50282044
Squeeze Connector Crimpseal II				75	50252552
Universal Container			0	6	99994524
			0	1	99994534
Accessories		S	ee	DU	
Crimping Pliers Insert		k	Catalog08	1	95942187
		k	Catalog08	1	95942347
Crimping Pliers CrimPro 10		F	age 53	1	95942330
			age 53	1	95942331
Crimping Pliers CrimPro 30			age 54	1	95942164
			age 54	1	95942166
Frame, assortment box HandyBox			Catalog04	1	99994532
Gas Soldering Torch Burner		F	age 66	1	95921001
Hot Air Dryer HeatGun		F	age 66	1	95920000

### **» APPLICATION EXAMPLE**



### Connecting the cables



The key benefit of our RepLines is that the contacts are already optimally crimped with the silicone lead. This means that the user does not have to carry out the crimping process.



The repair line merely has to be connected with the cable in the vehicle (shown here in yellow). Both cables must be stripped beforehand (e.g. with our stripper).



A crimp, shrink or soldered shrink connector can be used for the connection.



The cables are then crimped with the connector one after the other. In this example with our crimping pliers CrimPro10, alternatively with CrimPro30.



The connectors are then shrunk with a hot air fan.

#### Socket



Number of Poles:13 terminal<br/>with rear fog light<br/>deactivationMaterial:<br/>Shape:Plastic<br/>Shape:Info:with sealMounting Type:Screw ConnectionOutflow middle

Voltage V	Capacity at 12V	Overall Height mm	DIN / ISO	DU	Article no.
12	16 A (1,5 mm²) 25 A (2,5 mm²)	45	11446	1	51305031
Content					
Seal, trailer socket				1	51305170

#### Socket



Tight seal on both sides of the contact areas thanks to moulded contacts, an additional insulator and individually sealed conductors. This thereby prevents the infiltration of water into the cable harness by way of the contacts, thus preventing any time- and cost-intensive

damage that occurs as a result. The front section of the socket remains replaceable in its entirety, however. If the cover is torn off, or if the socket body is externally damaged, the housing can be replaced quickly and simply.

Number of Poles: 13 terminal
Plug Type: Crimp Contact
Material: GRP (Glass fibre Reinforced

Contact surface: Copper-tin-(zinc) electrolyte IP-Code: IP 69K Info: with gaskets/seals

Plastic)

with contacts Outflow middle Outflow left

Voltage V	Capacity at	12V		DIN /	ISO	DU	Article no.
12	16 A (1,5 m) 25 A (2,5 m)			11446	i	1	51305037
Content	DIN / ISO	Cross section mm <sup>2</sup>	Number Poles termina		Dia- meter mm	QU	
Crimp Connector RK 2,5 (TE Connectivity)		1 to 2,5			2,5	13	50251868
Housing	11446		13			1	51305037015
Sealing-/Protection Plugs ELA (AMPTyco ELA 5,4)		1 to 2,5			5,9 to 6,3	13	50282058
Accessories			Cross second	ction	see	DU	
Crimping Pliers Insert			0,5 to 1 1,5 to 2,5		Katalog08	1	95942346
Crimping Pliers CrimPro 10					Page 53	1	95942331

### Socket



The second micro-switch can be used universally. This is often used to switch off the Park Distance Control (PDC).

Park Distance Control (PDC).

Number of Poles: 13 terminal Contact surface: Trailer Hitch: with rear fog light

deactivation Mounting Type: Screw Connection

Material: Plastic

Contact surface: Copper-tin-(zinc) electrolyte
Shape: Flat

Info: with two micros switches with seal

Outflow middle

Combi Switch Function: Directional Contact

Voltage V	Capacity at 12V	DIN / ISO	DU	Article no.
12	16 A (1,5 mm²) 25 A (2,5 mm²)	11446	1	51305036
Content			QU	
Seal, trailer socket			1	51305170

#### Socket





Socket can be fully integrated and flexibly positioned, with new fastening points for mounting in or on the swan-neck towbar or fixing panel. The double contact system combines with the single-conductor seals to make it im-

Number of Poles: 13 terminal Plug Type: Crimp Contact Material: Polyamid 6.6

possible for moisture to penetrate into the vehicle electrical system

even launching a sports boat into the water will pose no problems (water-tight to a depth of 1 m).

Contact surface: Copper-tin-(zinc) electrolyte IP-Code: IP X9K Info: with contacts with gaskets/seals Side Connector

Voltage V	Capacity at 12V		DIN / ISO		DU	Article no.
12	16 A (1,5 mm²) 25 A (2,5 mm²)		11446	NEW.	1	51305038
Content		Cross section mm <sup>2</sup>	Diameter mm	Colour	QU	
Crimp Connector		0,5 to 1	2,5		8	50251867
RK 2,5 (TE Connecti	vity)	1 to 2,5	2,5		6	50251868
Sealing-/Protection F ELA (AMPTyco ELA		0,35 to 1	5,9 to 6,3		8	50282057
( ,		1 to 2,5	5,9 to 6,3	$\bigcirc$	6	50282058
Sealing-/Protection F ELB (AMPTyco ELB			5,4 to 5,6	0	5	50282043

### Plug

Number of Poles: Mounting Type:

Terminal/Clamp: Material: Info: 13 terminal Screw Connection Bayonet with cable gland Plastic with seal with strain relief

Voltage V	Capacity at 12V	Cable-Ø mm	DII	N / ISO	DU	Article no.
12	16 A (1,5 mm <sup>2</sup> ) 25 A (2,5 mm <sup>2</sup> )	11,4 to 14	114	446	1	51305630
Accessories				see	DU	
Sealing-/Protection Plugs				Katalog04	1	50281030
				Katalog04	1	50281049



#### **Socket Adapter**

Trailer Hitch: from 13 to 7 pin
Material: Plastic
Length: 52 mm



Voltage V	Capacity at 12V	DIN / ISO	DU	Article no.
12	16 A (1,5 mm <sup>2</sup> ) 25 A (2.5 mm <sup>2</sup> )	11446 1724 N-Tvp	1	51305472



#### Base Plate, trailer hitch



king an extension lead.

Number of Poles: 7 terminal Info: with screws

13 terminal Material: Plastic

This trailer hitch base plate is suitable for ma-

Voltage V	DU	Article no.
12	1	51305025



#### Socket



The USB connection's very high charging current of 3000 mA ensures reliable charging of electronic devices such as smartphones, mobile phones, navigation devices, digital cameras and even tablets. Can be mounted with or wi-

Info:

Output Voltage USB: Terminal/Clamp: with USB socket 5 V Cable Length: 150 mm Output current USB: 3000 mA

thout bolted-on plate.

with bolted-on plate with screws Electromagnetic Compatability (EMC) with lid

with overvoltage protection

Voltage V	mm	ьо	Article no.
12 to 24	27,8	1	51306862

#### Socket



The USB connection's very high charging current of 3000 mA ensures reliable charging of electronic devices such as smartphones, mobile phones, navigation devices, digital cameras and even tablets.

Terminal/Clamp: with USB socket with overvoltage Material: ABS (Acrylonitrile-Butadieneprotection Styrene Copolymerisate) with screws

Fitting Position: Body **Output Voltage USB:** 5 V Cable Length: 3000 mA 1000 mm Output current USB: WxHxD: 34 x 15,25 x 42 mm

Voltage V	DU	Article no.
12 to 24	1	51306863



5 V

3000 mA

95 x 33 x 85 mm

#### **Socket**





The USB connection's very high charging current of 3000 mA ensures reliable charging of electronic devices such as smartphones, mobile phones, navigation devices, digital cameras and even tablets.

Terminal/Clamp: with USB socket Material: PC (Polycarbonate) Fitting Position: Body

Info: with overvoltage protection with screws

Electromagnetic Compatability (EMC)) with screws

Voltage V	Rated current A	Inner diameter mm	DIN / ISO	DU	Article no.
12 to 24	16	20,95	SAE	1	51306864

Output Voltage USB:

Output current USB:

WxHxD:

### **Plug Connector**



Material: PVC Info: with buckle protection

Length mm	Cable-Ø mm		DU	Article no.		
30	4	JER	10	50281006		
for article number						
51306060, 51306063, 51306061, 51306147, 51306132, 51306132099, 51306142, 51306125						

### **» MAGCODE POWER SYSTEM**

The MagCode Power System is ideally suited to cars, lorries, motorbikes, mobile homes and boats. It is currently used for the external load maintenance of the Maybach, Bentley and Mercedes AMG gullwing and convertible cars. It is also included as a series option with the new Mercedes Actros.



12/24 V

DU

Voltage

Article no.

### MagCode Power System Pro Rated current Plug

Mounting lype:	Screw Connection
IP-Code:	IP 42
Temperature range:	to +70 °C



A	mm²	V		
to 25	,	12	1	51306108
		24	1	51306111

Wire cross section

## **MagCode Power System Pro**

**Socket** 

Mounting Type: Pre-assembled IP-Code: IP 5K9K Temperature range: to +70 °C



Rated current A	Fitted Diameter mm	Fitting Depth mm	Voltage V	DU	Article no.
28 16,5		12	1	51306107	
			24	1	51306110
Accessories			see	DU	
Cover, power socket MagCode			Katalog04	1	51306057

with socket with plug

### **MagCode Power System Pro**

**Plug Connector** 



Mounting Type: Screw Connection Info: Pre-assembled

Voltage V Rated current A DU Article no. 12 to 25 1 51306106 Content Wire cross section QU mm<sup>2</sup> Plug MagCode Power System Pro 2,5 51306108 Socket MagCode Power System Pro 1 51306107 DU Cover, power socket MagCode Katalog04 1 51306057





www.herthundbuss.com/channel

### **MagCode Power System Pro**

**Plug Connector** 



Mounting Type:Screw ConnectionInfo:with socketPre-assembledwith plug

Voltage V	Rated current A			DU	Article no.
24	to 25			1	51306109
Content		Wire cre mm²	oss section	QU	
Plug MagCode Power System Pro		2,5		1	51306111
Socket MagCode Power System Pro				1	51306110
Accessories			see	DU	
Cover, power socket MagCode			Katalog04	1	51306057





www.herthundbuss.com/channel

### » JUMPER CABLES

### The right design for every requirement and every use:

We recommend the jumper cables carstart and truckstart as a professional tool for everyday use. The carboost and truckboost cables are indispensable starting aids in any vehicle. The bikestart starting aid system is the right solution for motorcycle riders. All cables are supplied in robust bags to protect them.



### carstart safe **Jumper Cables**



This jumper cable is made of CCA conductor material (copper coated aluminium), which offers the same conductance as a copper cable with a cross-section of 25 mm<sup>2</sup>. The professional pliers made from steel plate are reinforced

Cross section: 25 mm<sup>2</sup> Material: CCA (Copper Coated Aluminium)

for petrol engines to capacity:

for diesel engines from

with cast iron inserts.

capacity: Info:

with steel plate pliers with cast iron insert with earth strap with overvoltage protection with storage bag

3000 cc

'	/oltage /	Rated current A	Design	Length m	DU	Article no.
1	2 to 24	to 350	Insulated	4	1	52289865

5500 cc

### carstart safe

**Jumper Cables** 



Cross section: for diesel engines from capa-25 mm<sup>2</sup> 3000 cc Material: Copper city: for petrol engines to capacity: 5500 cc Info: with steel plate

pliers with cast iron insert with overvoltage protection with storage bag

Voltage V	Rated current A	Design	Length m	DU	Article no.
12 to 24	to 350	Insulated	3,5	1	52289765

### carboost safe

**Jumper Cables** 



Cross section: Material:

for petrol en-

gines to capa-

for petrol en-

gines to capa-

city:

city:

25 mm<sup>2</sup> CCA (Copper Coated Aluminium)

5500 cc

for diesel engines from

capacity: Info:

with plastic pliers with overvoltage protection with storage bag

3000 cc

 Voltage V
 Rated current A
 Design
 DIN / ISO
 Length m
 DU
 Article no.

 12 to 24
 to 350
 Insulated
 72553
 3,5
 1
 52289950

### carboost safe

**Jumper Cables** 



Cross section: 35 mm²
Material: CCA (Copper Coated

Aluminium) 7000 cc for diesel engines from capa- 4000 cc

city: Info:

with plastic pliers with overvoltage protection with storage bag

Voltage Voltage Voltage Voltage Voltage Voltage Voltage Voltage Insulated Voltage Volt

### **Battery Post Clamp**





 Number of Poles:
 1 terminal
 Material:
 Brass

 Battery Clamp Version:
 Terminal Screw Pressed Part
 Surface:
 Tin-plated with bolts

 Terminal post screw:
 single-sided mounting
 Info:
 with bolts

Battery Pole Diameter mm Thread Length mm **Thread Size** DU Article no. Clamp 17,5 M8 52285034 28,5 5 Thread Size QU Content Screw M8 x 28 52285520 Rated current see DU Accessories Cover, battery post clamp Katalog04 10 50281115 Fuse CF 50 Katalog04 1 50295880 75 Katalog04 1 50295881 100 Katalog04 1 50295882 125 Katalog04 1 50295883 150 Katalog04 1 50295884 175 Katalog04 1 50295885 200 Katalog04 1 50295886 250 Katalog04 1 50295887 300 Katalog04 1 50295888 Screw Page 26 5 52285560



### **Battery Post Clamp**



Cross section:	to 70 mm <sup>2</sup>	Surface:	Zinc-coated
Battery Clamp Version:	Terminal Screw	Version:	Renault, Peugeot
Material:	Steel		
	Plactic		

Battery Pole Diameter mm	Clamp	Thread Size	Colour		DU	Article no.
17,5	+	M8		SEP	1	52285191

### **Battery Post Clamp**



Cross section: Surface: Zinc-coated Renault, Peugeot to 70  $mm^2$ **Battery Clamp Version: Terminal Screw** Version: Material: Steel

Plastic

Battery Pole Diameter mm	Clamp	Thread Size	Colour		DU	Article no.
15,9	-	M8		UEW	1	52285192

### Screw



**Battery Clamp Version:** with auxilary port Info: with nut

Thread Size		DU	Article no.
M8 x 30	uter	5	52285560
Accessories	see	DU	
Cable Connector	Katalog04	100	50251566



### NRGkick 32A

#### Charge Cable, electric vehicle



The NRGkick 32 A charging unit is more than just a Wallbox. NRGkick expands the options for charging your electric vehicle far beyond public charging stations. Electricity is available almost everywhere; NRGkick makes it accessible for your electric car with a charging capacity of up to 22 kW. With NRGkick, the Wallbox migrates from the wall of your home into the charger cable itself. Thanks to the adapter set available as an accessory, you can enjoy unrestricted flexibility and charge anywhere quickly.

- option of setting the charging current easily and directly using a push-button on the NRGkick
- integrated residual-current-protection mechanism (AC 30 mA, DC 6 mA) for direct and alternating residual currents, for your

safety

- automatic detection of NRGkick adapters, PE conductor testing through loop-impedance measurement, switching contact diagnosis
- protected against theft and tampering
- extremely compact dimensions
- verified by TÜV Technical Inspection Association and CE-compliant
- with energy measurement module and Bluetooth
- Use the free NRGkick app to view charging data (performance, energy, voltage, current, charging costs and range) and control the charging station.
- adjustment of the charging current also possible while charging and in increments of 1 A between 6 A and 32 A

 Version:
 Bluetooth
 Info:
 Electromagnetic

 Temperature range:
 -30 to +50 °C
 Compatability (EMC))

DIN / ISO	Cable Length m	IP-Code			DU	Article no.
IEC/EN 62752 IEC/EN 62196-1 IEC/EN 60309-2	5	IP 66		JEP.	1	95960101
Accessories			see		DU	
Socket Adapter NRGkick 32A/32A light			Page 2	27	1	95960170

### NRGkick 32A light

#### Charge Cable, electric vehicle



The NRGkick 32 A light charging unit is more than just a Wallbox. NRGkick expands the options for charging your electric vehicle far beyond public charging stations. Electricity is available almost everywhere; NRGkick makes it accessible for your electric car with a charging capacity of up to 22 kW. With NRGkick, the Wallbox migrates from the wall of your home into the charger cable itself. Thanks to the adapter set available as an accessory, you can enjoy unrestricted flexibility and charge anywhere quickly.

 option of setting the charging current easily and directly using a push-button on the

#### NRGkick

- integrated residual-current-protection mechanism (AC 30 mA, DC 6 mA) for direct and alternating residual currents, for your safety
- automatic detection of NRGkick adapters, PE conductor testing through loop-impedance measurement, switching contact diagnosis
- protected against theft and tampering
  - extremely compact dimensions
- verified by TÜV Technical Inspection Association and CE-compliant

Temperature range: -30 to +50 °C Info: Electromagnetic Compatability (EMC))

DIN / ISO	Cable Length m	IP-Code			DU	Article no.
IEC/EN 62752 IEC/EN 62196-1 IEC/EN 60309-2	5	IP 66	s	E <sup>rk</sup>	1	95960102
Accessories			see		DU	
Socket Adapter NRGkick 32A/32A light			Page 27	,	1	95960170

### NRGkick 32A/32A light

#### **Socket Adapter**



With the adapter set for the NRGkick 32 A and NRGkick 32 A light, it is possible to charge an electric vehicle at any conventional power socket. All adapters feature a detection function and an original EV charger cable. Contents:

- adapter, CEE 32 A to CEE 16 A, max. 11 kW
- adapter, CEE 32 A to CEE 16 A blue, max.
   3.7 kW
- adapter, CEE 32 A to Schuko, max. 13 A

		DU	Article no.	
	JEW	1	95960170	
for article number				ķ
95960101, 95960102				





#### **Fuel Hose**

Material: NBR (nitrile butadiene

rubber) Rubber with textile reinforcement

Polychloroprene (Neoprene)

Temperature -35 to +110 °C

range:

DIN / ISO: 73379-2A
Operating Pres- 10 bar sure:

Burst Pressure: 30 bar Info: not suitable for biodiesel



Fuel hoses made from a rubber top layer and textile inlay for conveying petrol (also E10) and diesel (not biodiesel). Resistant to oil, heat, ozone and the effects of the weather.

Packing Type	Wall thick- ness mm	Outer Dia- meter mm	Inner dia- meter mm	Bending radius mm		QU	DU	Article no.
Coil	2,65	8,5	3,2	30	ſ	Metre	15	51280032
	3	10,5	4,5	35	ſ	Metre	15	51280045
		12	6			Metre	15	51280060
		13,5	7,5			Metre	10	51280075
		15,5	9,5	70	ſ	Metre	10	51280095
	3,5 19 12 80		80	ſ	Metre	5	51280120	
Accessorie		see		DU				
Wall Moun	Page	e 28	1	51280660				

### Wall Mounting, fuel lines

**WxHxD**: 500 x 750 x 120 mm



Multiple mult	Colour	DU	Article no.
6	0	1	51280660



### **Corrugated Pipe**

Design: Two-piece

Material: Polyamid 6 -40 to +150 °C UL94 V2 Temperature range: Inspection Tag: FMVSS 302 **Chemical Properties:** 

UV resistant Solvent resistant

Oil resistant Info: with marten protection

Packing Type:

Ideal for follow-up installation and repairs. Areas of application:

- automotive industry
- ship and train construction
- mechanical engineering

SWILCHING Capinets	switch	nina	cabinets
--------------------	--------	------	----------

heating and air-conditioning technology

electrical industry

<ul><li>computers, hifi</li></ul>
-----------------------------------

Wall thick- ness mm	Nominal Size mm	Outer Dia- meter mm	Inner dia- meter mm	Bending ra- dius mm	QU	DU	Article no.
0,1	6	10	6,3	30	Metre	50	51271106
0,15	10	13,5	8,8	55	Metre	50	51271110
0,2	14	18,7	13,2	75	Metre	50	51271114
0,3	20	25,7	20,2	105	Metre	50	51271120
	23	31,3	23,9	125	Metre	50	51271123
	37	43,2	32,5	170	Metre	25	51271137







### **Plug Housing Set**

Number of Poles: 2 terminal
Version: Neutral
suitable for: VAG



Plug Type	Socket Width mm			IP-Code	DU	Article no.
BladeTerminal Sleeve	1,5			IP X7	1	50390652
Content	Numb	per of Poles	Cro	oss section m <sup>2</sup>	QU	
Crimp Connector			0,2	2 to 0,5	3	50251901
MT II (TE Connectivity)			0,5	5 to 1	3	50251902
Plug Housing	2				1	50390670
Sealing-/Protection Plugs	0,		0,3	35 to 0,5	2	50282038
ELA (ĂMPTyco ELA 3,6)			0,5 to 0,75		2	50282040
Accessories		Cross secti	on	see	DU	
Crimping Pliers Insert (AMPTyco MT I   Tyco MT II   AMPTyco JPT)	AMP	0,2 to 0,35 0,5 to 1 1,5 to 2,5		Katalog08	1	95942345
Crimping Pliers				Page 53	1	95942330
CrimPro 10				Page 53	1	95942331
Release Tool, flat-/round plug (AMPTyco   AMPTyco MT II)	aseTool, flat-/round plug (AMPTyco MT I //PTyco MT II)			Katalog08	1	95945336
Release tool, housing (VAG   FEP   Op Fiat)	el			Page 51	1	95945445

### **Plug Housing Set**

Number of Poles: 2 terminal
Version: Neutral
suitable for: VAG
MERCEDES-BENZ



Plug Type	Socket Width mm			IP-Code	DU	Article no.
BladeTerminal Sleeve	2,8			IP X7	1	50390653
Content	Number of Pole		Cre	oss section n²	QU	
Crimp Connector JPT (TE Connectivity)			0,5	i to 1	3	50251899
Plug Housing	2				1	50390662
Sealing-/Protection Plugs ELA (AMPTyco ELA 5,2)			0,5	to 1,5	2	50282081
Accessories		Cross secti mm²	on	see	DU	
Crimping Pliers Insert (AMPTyco JPT EL/	<b>A</b> )	0,35 0,5 to 1 1,5 to 2,5		Katalog08	1	95942193
Crimping Pliers				Page 54	1	95942164
CrimPro 30			Page 54		1	95942166
ReleaseTool, flat-/round plug (AMPTyco JPT   AMPTyco JT   AMPTyco SPT   AMPTyco ST)				Katalog08	1	95945335
Release tool, housing (VAG   FEP   Operation)	el			Page 51	1	95945445
for article number						Ģ
82710380, 82710249						

### **Plug Housing Set**

Number of Poles: 3 terminal Version: Neutral suitable for: VAG



Plug Type	Socket Width mm			IP-Code	DU	Article no.
Blade Terminal Sleeve	1,5			IP X7	1	50390654
Content	Number of Poles terminal		Cro	oss section n²	QU	
Crimp Connector MT II (TE Connectivity)			0,5	i to 1	4	50251902
Plug Housing	3				1	50390664
Sealing-/Protection Plugs ELA (AMPTyco ELA 3,6)			0,5	to 0,75	3	50282040
Sealing-/Protection Plugs ELB (AMPTyco ELB 3,6)					2	50282041
Accessories		Cross secti mm <sup>2</sup>	on	see	DU	
Crimping Pliers Insert (AMPTyco MT I   Tyco MT II   AMPTyco JPT)	AMP	0,2 to 0,35 Katalog0 0,5 to 1 1,5 to 2,5		Katalog08	1	95942345
Crimping Pliers			Page 53		1	95942330
CrimPro 10		F		Page 53	1	95942331
Release Tool, flat-/round plug (AMPTyco   AMPTyco MT II)	MT I			Katalog08	1	95945336
Release tool, housing (VAG   FEP   Operator)	el			Page 51	1	95945445

### **Plug Housing Set**

Number of Poles: 4 terminal
Version: Neutral
suitable for: VAG



Plug Type	Socket Width mm			IP-Code	DU	Article no.
BladeTerminal Sleeve	1,5			IP X7	1	50390655
Content			Cre	oss section m <sup>2</sup>	QU	
Crimp Connector MT II (TE Connectivity)			0,5	5 to 1	5	50251902
Plug Housing	4				1	50390666
Sealing-/Protection Plugs ELA (AMPTyco ELA 3,6)			0,5	5 to 0,75	4	50282040
Sealing-/Protection Plugs ELB (AMPTyco ELB 3,6)					3	50282041
Accessories		Cross secti	on	see	DU	
Crimping Pliers Insert (AMPTyco MT I   Tyco MT II   AMPTyco JPT)	AMP	0,2 to 0,35 0,5 to 1 1,5 to 2,5		Katalog08	1	95942345
Crimping Pliers				Page 53	1	95942330
CrimPro 10				Page 53	1	95942331
Release Tool, flat-/round plug (AMPTyco   AMPTyco MT II)	MTI			Katalog08	1	95945336
Release tool, housing (VAG   FEP   Operator)	el			Page 51	1	95945445

### **Plug Housing Set**

Number of Poles: 4 terminal Version: Neutral suitable for: VAG



Plug Type	Sock	Socket Width mm		IP-Code	DU	Article no.
BladeTerminal Sleeve	2,8	2,8		IP X7	1	50390656
Content			Cre	oss section m²	QU	
Crimp Connector JPT (TE Connectivity)			0,5 to 1		5	50251899
Plug Housing	4				1	50390690
Sealing-/Protection Plugs ELA (AMPTyco ELA 5,2)			0,5	5 to 1,5	4	50282081
Sealing-/Protection Plugs ELB (AMPTyco ELB 5,2)					3	50282043
Accessories		Cross section mm <sup>2</sup>		see	DU	
Crimping Pliers Insert (AMPTyco JPT EL	.A)	0,35 0,5 to 1 1,5 to 2,5		Katalog08	1	95942193
Crimping Pliers			Page 54		1	95942164
CrimPro 30				Page 54	1	95942166
Release Tool, flat-/round plug (AMPTyco AMPTyco JT   AMPTyco SPT   AMPTy	JPT   co ST)			Katalog08	1	95945335
Release tool, housing (VAG   FEP   Op Fiat)	el			Page 51	1	95945445





### Assortment, plug housings

Version: Neutral suitable for: VAG



The plug housings for connecting flat plugs or blade receptacles in sizes 1.5 and 2.8 mm facilitate electrical connection between the cable harnesses and a variety of electronic components. A safety slider which works in both directions (even for designs with two rows) is integrated into the housing. Through simple and safe handling, this allows the secondary lock of the contacts to be realised and thereby also

guarantees the safety of the electrical contacting. It is only possible to connect the plug if the secondary lock is active. The plug housings can be used in all areas of a vehicle (engine bay, interior, areas exposed to splash water etc.). With these housings (in a neutral version), we offer a reliable coupling connection for vehicle construction.

IP-Code	Quanti- ty	DU	Article no.			
IP X7				558	1	54290200
Content	Numb	er of Poles	Cros	s section	QU	
Assortment Box					1	99994522
Crimp Connector JPT (TE Connectivity)			0,5 to	o 1	50	50251899
Crimp Connector JPT   MCP 2,8 (TE Connectivity)			0,5 to	o 1	50	50251896
Crimp Connector MCP 1,5   MT II (TE Connectivity)			0,5 to	o 1	50	50251468
Crimp Connector MT II (TE Connectivity)			0,5 to	o 1	50	50251902
Plug Housing	2				10	50390662
	2				10	50390663
	2				10	50390670
	2				10	50390671
	4				3	50390666
	4				3	50390667
	4				3	50390690
	4				3	50390691
	6				1	50390672
	6				1	50390673
	6				1	50390674
	6				1	50390675
	8				1	50390660
	8				1	50390661
Sealing-/Protection Plugs ELA (AMPTyco ELA 3,6)			0,5 to	0,75	100	50282040
Sealing-/Protection Plugs ELA (AMPTyco ELA 5,2)			0,5 to	o 1,5	100	50282081
Sealing-/Protection Plugs ELB (AMPTyco ELB 3,6)					50	50282041
Sealing-/Protection Plugs ELB (AMPTyco ELB 5,2)					50	50282043
Accessories		Cross secti	on s	ee	DU	
Crimping Pliers Insert (AMPTyco JPT EL	A)	0,35 0,5 to 1 1,5 to 2,5	K	atalog08	1	95942193
Crimping Pliers Insert (AMPTyco MT I   Tyco MT II   AMPTyco JPT)	AMP	0,2 to 0,35 0,5 to 1 1,5 to 2,5	K	atalog08	1	95942345
Crimping Pliers			P	age 53	1	95942330
CrimPro 10			P	age 53	1	95942331
Crimping Pliers			P	age 54	1	95942164
CrimPro 30			P	age 54	1	95942166
Frame, assortment box HandyBox			K	atalog04	1	99994532
Release Tool, flat-/round plug (AMPTyco AMPTyco JT   AMPTyco SPT   AMPTyc			K	atalog08	1	95945335
Release Tool, flat-/round plug (AMPTyco   AMPTyco MT II)	MT I		K	atalog08	1	95945336
Release Tool, flat-/round plug (AMPTyco II)	MT		K	atalog08	1	95945370
Release tool, housing (VAG   FEP   Operator)	el		P	age 51	1	95945445

### MICRO<sub>2</sub>

### **Fuse**

Fuse type: Material: Surface: WxHxD: Micro blade fuse Nylon Silver-plated 9,1 x 15,3 x 3,8 mm



The MICRO2 fuse fulfils all the demands asked of a modern vehicle fuse. The small size means that multiple circuits can be fused in even the tightest of spaces. Very small dimensions combined with the high temperature resis-

tance required for tough ambient conditions make the MICRO2 fuse particularly recommendable.

Voltage V	Rated current A	Colour	DU	Article no.
to 32	5		5	50295645
	7,5		5	50295646
	10		5	50295647
	15		5	50295648
	20	$\bigcirc$	5	50295649
	25	0	5	50295650
	30		5	50295651
Accessories		see	DU	
FuseTester		Katalog08	1	90945340





www.herthundbuss.com/channel

### MICRO3

#### **Fuse**

Fuse type: Material: Surface: WxHxD: Micro blade fuse Nylon Silver-plated 14,4 x 18,1 x 4,2 mm



The MICRO3 fuse has three contacts, with two fuse elements sharing a common central contact. The small size means that multiple circuits can be fused in even the tightest of spaces. Very small dimensions combined with

the high temperature resistance required for tough ambient conditions make the MICRO3 fuse particularly recommendable.

Voltage V	Rated current A	Colour	DU	Article no.
to 32	5		5	50295665
	7,5		5	50295666
	10		5	50295667
	15		5	50295668
Accessories		see	DU	
Fuse Tester		Katalog08	1	90945340





www.herthundbuss.com/channel





### **MULTI6**

### **Fuse**

Multi Plug-in Fuses PSU (Polysulfone) Fuse type: Material: WxHxD: 40 x 28,2 x 5 mm



One multi flat-type plug-in fuse with one infeed and six outlets. This allows six circuits to be fused in the smallest possible space. The multi flat-type plug-in fuse is used in various models from Mercedes-Benz.

Voltage V	Rated current A	Colour	DU	Article no.
to 32	5		1	50295162
	7,5		1	50295163



### **MCase**

### Fuse

Fuse type: DIN / ISO: Shape: WxHxD:







Voltage V	A Rated current	Colour	DU	Article no.
to 32	20	<b>S</b>	1	50295353
	25	O 💆	1	50295354
	30	O 💆		50295355
	40			50295356
	50			50295357
	60	<u> </u>	1	50295358

### **ATO**

### **Fuse Kit**

Fuse type: Standard Flat Fuse
DIN / ISO: 72581/3C
SAE J 1284
8820-3
JASO D612

**WxHxD**: 19,05 x 18,54 x 5 mm





The ATO fuse is the standard fuse for vehicle circuits. The rated power is shown via the colour coding. Features include a three-part structure with copper contacts, low voltage drop and high reliability in harsh ambient con-

ditions. The transparent material means that burnt-out fuses can be identified easily.

Voltage V	Rated current C			nti- D	U	Article no.
to 32	5 to 30	5 to 30 7				50296477066
Content	Fuse type	Rated cur	rent	Colou	r QU	
Fuse ATO	Standard Flat Fuse	5			1	50295405
AIO	Standard Flat Fuse	7,5			1	50295407
	Standard Flat Fuse	10			1	50295410
	Standard Flat Fuse	15			1	50295415
	Standard Flat Fuse	20		$\bigcirc$	1	50295420
	Standard Flat Fuse	25		0	1	50295425
	Standard Flat Fuse	30			1	50295430
Accessories			see	•	DU	
FuseTester			Ka	talog0	8 1	90945340

### MINI

### **Fuse Kit**

 Fuse type:
 Mini-Flat Fuse

 DIN / ISO:
 72581/3F

 8820-3
 JASO D612

 SAE J2077
 Surface:
 Silver-plated

 WxHxD:
 10,9 x 16,3 x 3,8 mm





The mini flat-type plug-in fuse is quickly becoming the new standard for circuit protection in vehicles. Its miniature design enables more circuits to be protected with an overall low space requirement. Very small dimensions

combined with the high temperature resistance required for tough ambient conditions make the mini fuse particularly recommendable.

Voltage V				Qua ty	nti-	DU		Article no.
to 32	5 to 30					1		50296577066
Content	Fuse type		Rated current A		Colour		QU	
Fuse MINI		Mini-Flat Fuse	5				1	50295775
		Mini-Flat Fuse	7,5				1	50295776
		Mini-Flat Fuse	10				1	50295777
		Mini-Flat Fuse	15				1	50295778
		Mini-Flat Fuse	20				1	50295779
		Mini-Flat Fuse	25				1	50295780
		Mini-Flat Fuse	30				1	50295781





### **Low Profile MINI**

### **Fuse Kit**

Fuse type: WxHxD: Low profile mini blade fuse  $10.9 \times 9 \times 3.8 \text{ mm}$ 





Low-profile mini fuses offer similar performance characteristics to standard mini fuses. Their low height saves space and weight. They are designed for open cable lugs/bifurcated contacts, so that there is no need for contact slee-

ves and thus enabling weight and material savings when designing fuse boxes.

Voltage V	Rated current A			Quanti- DU ty			Article no.
to 58	2 to 30	2 to 30		14 1			50296797066
Content	Fuse type	Rated corent A	ur- Colo		ur (	טב	
Fuse Low Profile MINI	Low profile mini blade fuse	2			1		50295790
	Low profile mini blade fuse	3	3		) 1	1	50295791
	Low profile mini blade fuse	4	4		) 1	1	50295792
	Low profile mini blade fuse	5	5		) 1	1	50295793
	Low profile mini blade fuse	7,5	7,5		) 2	2	50295794
	Low profile mini blade fuse	10	10		) 2	2	50295795
	Low profile mini blade fuse	15				2	50295796
	Low profile mini blade fuse	20	0		) 2	2	50295797
	Low profile mini blade fuse	25	С		) 1	1	50295798
	Low profile mini blade fuse	30			) 1	1	50295799

### MICRO<sub>2</sub>

### **Fuse Kit**

Fuse type: Micro blade fuse Surface: Silver-plated WxHxD: 9,1 x 15,3 x 3,8 mm





Voltage V	Rated current A	Quanti- ty	DU	Article no.	
to 32	5 to 30	7	1	50296647066	
Content	Fuse type	Rated curre	nt Colour	QU	
Fuse MICRO2	Micro blade fuse	5		1	50295645
WICHOZ	Micro blade fuse	7,5		1	50295646
	Micro blade fuse	10		1	50295647
	Micro blade fuse	15		1	50295648
	Micro blade fuse	20	$\bigcirc$	1	50295649
	Micro blade fuse	25	0	1	50295650
	Micro blade fuse	30		1	50295651
Accessories			see	DU	
Fuse Tester			Katalog08	1	90945340

# MICRO3

#### **Fuse Kit**

Fuse type: Micro blade fuse Surface: Silver-plated WxHxD: 14,4 x 18,1 x 4,2 mm





Voltage V	Rat A	Rated current A			DU	Article no.
to 32	5 to	15	, sé	4	1	50296667066
Content		Fuse type	Rated currer	nt Colour	QU	
Fuse MICRO3		Micro blade fuse	5		1	50295665
Wilditos		Micro blade fuse	7,5		1	50295666
		Micro blade fuse	10		1	50295667
		Micro blade fuse	15		1	50295668
Accessories				see	DU	
Fuse Tester I			Katalog08	1	90945340	



created quickly and easily.



The 4-fold fuse holder can be installed in line and can also be combined with a relay socket. This enables little power distributors to be

#### MINI

#### **Fuse Holder**

Fuse type: DIN / ISO: Info: for mini-blade plug-in fuse 72581/3F connectable in series



Voltage V	Rated A	current Cross section mm²		ross section nm²		Article no.	
to 32	to 30			0,5 to 2,5		1	50390444
Accessories	Sories Number of Poles Cross section see terminal mm <sup>2</sup>		see	DU			
Crimp Connector	,		0,5	5 to 1	Katalog04	50	50251826
JPT (TE Connectivity	/)				Katalog04	50	50253316
			1 t	o 2,5	Katalog04	50	50251871
Protective Cap, fuse	holder				Katalog04	1	50390444034
Relay Socket		5			Katalog04	1	50390903



#### MINI

#### **Fuse Holder**

Fuse type: DIN / ISO: Info: for mini-blade plug-in fuse 72581/3F with gaskets/seals connectable in series with connecting cable

Voltage V	Rated current A	Cross section mm <sup>2</sup>		DU	Article no.
to 32	to 30	2,5		1	50390902
Accessories			see	DU	
Protective Cap, fuse	holder		Katalog04	10	50390902034



#### MICRO<sub>2</sub>

#### **Fuse Holder**

Fuse type: Info: for micro blade fuse with connecting cable



Voltage V	Rated current A	Cross section mm <sup>2</sup>	DU	Article no.
to 32	to 30	3,3	1	50390657

#### MICRO3

#### **Fuse Holder**

Fuse type: Info:

for micro blade fuse with connection line with gaskets/seals

Voltage V	Rated current A		DU	Article no.
to 32	to 15	J. S.	1	50390715
Accessories		see	DU	
Protective Cap, fuse holder		Katalog04	10	50390715034



#### **ATO**

#### **Fuse Holder**

Fuse type: for standard plug-in fuse
Material: Polyamid 6.6
DIN / ISO: 72581/3C
Surface: Tin-plated
Info: with connecting cable

Additional loads can be connected quickly and easily using the junction bracket. The fuse previously hidden in the fuse box is removed and replaced by the additional bracket. The fuse is then placed in the bottom connection point of

the bracket in order to re- establish protection of the electrical circuit. The top connection point should be fitted with an additional fuse to protect the newly connected load.

Voltage V	Rated current A	Cross section mm <sup>2</sup>	Cable Length mm	DU	Article no.
to 32	to 15	1,3	120	1	50390431



#### MINI

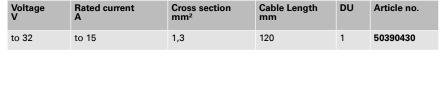
#### **Fuse Holder**

Fuse type: for mini-blade plug-in fuse
Material: Polyamid 6.6
DIN / ISO: 72581/3F
Surface: Tin-plated
Info: with connecting cable

Additional loads can be connected quickly and easily using the junction bracket. The fuse previously hidden in the fuse box is removed and replaced by the additional bracket. The fuse is then placed in the bottom connection point of

the bracket in order to re- establish protection of the electrical circuit. The top connection point should be fitted with an additional fuse to protect the newly connected load.









#### **Low Profile MINI**

#### **Fuse Holder**

Fuse type: for low profile mini blade fuse

Material: Polyamid 6.6

Surface: Tin-plated Info: with connecting cable



Additional loads can be connected quickly and easily using the junction bracket. The fuse previously hidden in the fuse box is removed and replaced by the additional bracket. The fuse is then placed in the bottom connection point of

the bracket in order to re- establish protection of the electrical circuit. The top connection point should be fitted with an additional fuse to protect the newly connected load.

Voltage V	Rated current A	Cross section mm <sup>2</sup>	Cable Length mm	DU	Article no.
to 58	to 10	1,3	120	1	50390447

#### MICRO2

#### **Fuse Holder**

Fuse type: for micro blade fuse
Material: Polyamid 6.6
Surface: Tin-plated
Info: with connecting cable



Additional loads can be connected quickly and easily using the junction bracket. The fuse previously hidden in the fuse box is removed and replaced by the additional bracket. The fuse is then placed in the bottom connection point of

the bracket in order to re- establish protection of the electrical circuit. The top connection point should be fitted with an additional fuse to protect the newly connected load.

Voltage V	Rated current A	Cross section mm <sup>2</sup>	Cable Length mm	DU	Article no.
to 32	to 10	1,3	120	1	50390614

#### MEGA ATO MINI

#### Adapter, fuse

Fuse type: from mega to standard Bore Distance: 50,8 mm



Ideal for integrating additional functions in a system with MEGA/BF2 fuse holders with a necessary fuse under 80 A. Also suitable for certain automatic fuses as well as standard fuses.

Voltage V	Rated current A	DU	Article no.
12 to 24	to 40	1	50390443



Repair Set, wash water line





Damaged sections of washing water lines can be replaced quickly and easily using the repair kit. Corrugated pipe connecting pieces, mounting clips and seals in three different diameters, in addition to a 2. 5-metre-long corrugated pipe, are all contained to repair corrugated pipelines with a nominal width of 4. 5. In addition, damaged sections of washing water lines made from smooth hoses can be repaired using connecting adapters with diameters of 3 mm and 4 mm. Moreover, hose fittings are contained for the direct connection of smooth hoses.

	Quanti- ty	DU	Article no.
	159	1	54271025
Content		QU	
Assortment Box		1	99994521
Clip RepPipe		28	51271335
Connector, pipes		6	51271320
RepPipe		6	51271321
		8	51271330
Corrugated Pipe		1	51271140
Hose Connector		10	51271310
RepPipe		10	51271311
Seal Ring, corrugated pipe		30	50280050
RepPipe		30	50280055
		30	50280060
Accessories	see	DU	
Seal Ring, corrugated pipe RepPipe	Katalog04	50	50280061

# RepPipe Repair Set, wash water line





Using the repair kit, a defective point in the washing water line can be quickly and easily replaced. Corrugated pipe connecting pieces, mounting clips and seals in four different diameters, in addition to a 50- centimetre-long

corrugated pipe, are all contained to repair the corrugated pipeline with a nominal width of 4.5

	QU	DU		Article no.
	Set	1		54271026066
Content			QU	
Clip RepPipe			4	51271335
Connector, pipes RepPipe			2	51271330
Corrugated Pipe			1	51271140
Seal Ring, corrugated pipe			2	50280050
RepPipe			2	50280055
			4	50280060
			2	50280061





#### RepVac

#### Repair set, negative pressure line







Faulty negative pressure lines made from rubber and hard plastic can be replaced with a modern negative pressure corrugated pipe with the repair kit. The following are included for repairs: straight and angled negative pressure connectors for corrugated pipe with a nominal width of 4.5 for connections with 3-4 mm and 5-7 mm, in addition to corrugated pipe connecting pieces. The assortment also includes fixing clamps, retaining clips and a 2.5-m-long corrugated pipe. The area of use ranges from passenger cars and commercial vehicles to motorcycles and construction machinery. Application examples include negative

pressure connections on: air filter boxes, distributors, MAP sensors, pressure control valves, central locking systems, etc. Advantages of the repair kit:

- universally compatible
- better protection against pine marten bites
- permanently flexible and durable
- smaller diameter than rubber lines
- Replacement for negative pressure lines from older vehicles which are no longer available
- emergency fix in the event of breakdowns
- cheaper than moulded hoses

	Quanti- ty	DU	Article no.
	89	1	54271035
Content		QU	
Assortment Box		1	99994521
Clamping Clip RepVac		20	50268610
Connector, pipes		8	51271340
RepVac		8	51271341
		8	51271342
		8	51271350
		8	51271351
		8	51271352
Corrugated Pipe		1	51271140
Holding Bracket RepVac		20	50267222
Accessories	see	DU	
Pliers, hose clamp	Katalog08	1	95922000

#### **RepDPF**

#### Repair set, pressure line

Material:

Temperature range:
Chemical Properties:
Info:

With connection line with protection hose with marten protection

with clamps





Using this repair kit, defective connecting hoses between the diesel particle filter (DPF) and the differential pressure sensor can be quickly and simply replaced. Pine marten bites may also be responsible for damage, and not just mechanical and thermic influences. That's why this set is supplied with protective hoses that

are resistant to both high temperatures and pine marten bites. They protect the silicone pressure lines from external influences. The spring band clamps included in the scope of supply ensure that the hoses are held securely.

Pressure hose connector diameter mm	Scope mm	Length m	DU	Article no.
5 6,5	10,0 to 12,5 11,0 to 13,5 11,5 to 14,0 12,5 to 15,0	1	1	54271045
Accessories		see	DU	
Pliers, hose clamp		Katalog08	1	95922000

#### Assortment, hose connectors



The great advantage of the 60 hose connectors in this assortment is in the hexagonal intermediate piece. This intermediate piece serves as a holder for a conventional spanner and simultaneously functions as both a "finger extension" and a lever. Mounting is made considerably easier, especially in tight spaces and hard-to-reach areas. Furthermore, the intermediate piece offers the option of attaching

a cable tie to fix the hose in place. The travel stops at both ends also prevent the cable tie from slipping. In addition, the black colour of the oil-resistant connectors ensures that they blend in perfectly with the hoses usually found installed in vehicles. The connectors contained in the assortment box are suitable for connecting smooth hoses with an inner diameter of between 3 and 6 mm.

	Quanti- ty	DU	Article no.
<u>Ø</u>	60	1	54271300
Content		QU	
Adapter, hose connector		6	51271314
		6	51271315
		6	51271316
		6	51271317
		6	51271318
		6	51271319
Hose Connector		6	51271312
		6	51271313
Hose Connector		6	51271310
RepPipe		6	51271311





## ClipFixbasic ClipFixcycle ClassicFixbasic ClipFixtwins

Assortment, spacer









This assortment contains various elastomer spacers in the most typical sizes for each one. The branded ClassicFix and ClipFix spacers can be used as chafe protection, spacer or damper rings, or as line connectors in almost any vehicle. They are suitable for lines or hoses made of plastic, metal, elastomer and braided steel alike. The material ethylene propylene diene monomer rubber (EPDM) is characterised by its good weather- and ozone-resistance, and is suitable for use in a temperature range from -40 °C to +150 °C. The ClipFixbasic,

ClipFixcycle and ClipFixtwins variants are advanced developments of the ClassicFixbasic model. These products are fastenable and ideally suited for retrofitting in areas with restricted accessibility, among others. The repairfriendly handling, adhesive-free mounting and ease of removal are particular highlights of this range. The ClipFixtwins can connect multiple lines or hoses and are primarily used for holding lines and tolerance compensation for spacing.

	Quanti- ty	DU	Article no.
<u>«</u>	62	1	54230010
Content		QU	
Assortment Box		1	99994522
Spacer ClassicFixbasic (Poppe)		5	50230808
Spacer		4	50230210
ClipFixbasic (Poppe)		4	50230306
		4	50230308
		4	50230309
		2	50230311
		2	50230312
		5	50230313
		5	50230315
		5	50230318
		5	50230320
		5	50230324
Spacer ClipFixcycle (Poppe)		2	50230804
Spacer		5	50230817
ClipFixtwins (Poppe)		5	50230818

# **ELPARTS**

INSTALLATION Connectors | Attachment parts | Cable straps | Gaskets+Grommets | Insulating tape | Hoses+Pipes Cables+Cable connections | Battery accessories | Plug housings | Fuses | Plugs+Sockets | Assortments



# Attachment parts – Effortless fixing!



#### Body fasteners for a range of vehicle areas

Body fasteners that secure connections between the body and body panelling, amongst other things, are used in a wide range of vehicle areas. We offer the ClipFix product group for this application. It comprises a wide product range, which is specifically made up of clips, blind rivets, retaining clips, expanding rivets, screws and other body fasteners.

Passt immer!







#### **Assortments**

With our assortments, we offer a professional selection of our latest small parts, covering a multitude of everyday workshop applications. Delivered in a practical case, the required spare parts are always at hand in the workshop.





Assortment, fuses Low Profile MINI / Low Profile JCase 5 - 60 A

5 - 60 A QU: 95

54295040



Assortment, fuses MICRO2 / MICRO3

5 - 30 A QU: 110

54295640



Assortment, fuses ATO / MINI / MAXI

3 - 80 A QU: 478

54296212



Assortment, fuses ATO / Torpedo 1 - 40 A QU: 354

54295011



Assortment, fuses MAXI

20 - 100 A QU: 24

54295540



Assortment, fuses MINI

3 - 30 A QU: 111

54295570



Assortment, circuit breakers ATO

7,5 - 25 A QU: 5

54295060



Assortment, circuit breakers MINI

7,5 - 25 A QU: 5

54295090



Assortment, crimp connectors

0,5 - 2,5 mm<sup>2</sup> QU: 806

54254149





Assortment, crimp connectors

0,5 - 2,5 mm<sup>2</sup> QU: 603

54254139



Assortment, crimp connectors

0,35 - 2,5 mm<sup>2</sup> QU: 825

54254161



Assortment, heatshrink tube

3 : 1 QU: 130 with inner adhesive

51273003



Assortment, cable entry grommets

QU: 197

54280011



Assortment, squeeze connectors

1 - 6 mm<sup>2</sup> QU: 250

54254700



#### Assortment, squeeze connectors

0,5 -,2,5 mm<sup>2</sup> QU: 250

54254100



#### Assortment, squeeze connectors

0,5 - 6 mm² QU: 420

54254110



#### Assortment, squeeze connectors

0,5 - 2,5 mm<sup>2</sup> QU: 295

54254113



Assortment, plug housing DT

-55 - 125 °C QU: 236

54290600



Assortment, plug housing Superseal

QU: 314

54290050



Assortment, plug housing Superseal

QU: 580

54290150



Assortment, plug housings

QU: 558 suitable for VAG

54290200



# **Tools**

Adapter, container (brake fluid filling)	74
Air Conditioning Cleaner/-Disinfecter	62
Ampere Pliers	64 - 65
Battery Charger	72
Crimping Pliers	53 - 54
Crimping Pliers Set	55
Crimpzange	52
Filler/Bleeder Unit, brake fluid	73
Gas Soldering Torch	66 - 67
Hand lamp	75
Hot Air Dryer	66
Installation Aid Set, air conditioning service unit	61
Leak Search Set, Air Conditioning	61
Leakage Detector, air conditioning	59 - 60
Magnetic Lift	74
Memory Saver	72
Mounting Wedge	51
Multimeter	64
Programming-/Diagnostic Unit, TPMS	56 - 58
Release Pliers, hose line	53
Release Tool Set	50
Release tool, housing	51
Spray Gun, air conditioning cleaner/-disinfectant	62
Squeeze Pliers	52
Start Aid Device	70 - 72
Test Lead Set	63
Tester, battery	67
Testing Unit, towbar socket	67
Vernier Calliper, brake disc thickness	73
Voltage Detector	65
Wheel Sensor, TPMS	57



### » RELEASE TOOLS

F

#### Changing contacts, simply!

One look at the internal workings of modern cars and even a layman can see that everything relating to electrics has become finer and smaller. Where in the past, large connections could be opened using unconventional methods, special tools are now required to carry out this function. We offer you all the latest release tools in an assortment box, which also protects your blades from bending or breaking!





# UnlocBox 4all

#### **Release Tool Set**





The triple set of release tools can be used to open the most common connections. The set includes three cable release tools with six blades for common crimp connectors. The tips of the tools are made from high- quality spring

band steel and have a tensile strength of approx. 1800 N/mm. This enables precise extraction.

				Quanti- ty	DU	Article no.
				3	1	95945424
Content	Dia- meter mm	Socket Width mm	Plug Type		QU	
Release Tool, flat-/round plug (AMP Tyco CI 2   AMP Tyco Mate-N-Lok   GHW RAM   GHW RSA2)	1,5 3,5		Round Plug Round Connec Sleeve	ctor	1	95945337
Release Tool, flat-/round plug (AMPTyco JPT   AMPTyco JT   AMP Tyco SPT   AMPTyco ST)		2,8 4,8 5,8 6,3	Blade Terminal Blade Terminal		1	95945335
Release Tool, flat-/round plug (AMPTyco MT I   AMPTyco MT II)		1,6	Blade Terminal Blade Terminal		1	95945336





#### Release tool, housing



Manufacturer Restriction:

DU	Article no.
1	95945445

VAG FEP Opel Fiat





#### **Mounting Wedge**



Material: Plastic WxH: 27 x mm

Length mm	DU	Article no.
210	1	95926000







#### **Squeeze Pliers**





The crimping tool permits precise hexagonal crimping of ferrules with and without insulating collar. It is easy to work with ferrules with cross-sections of between 0.08 mm² and 16.0 mm² in one tool without the need for adjustment. With the swivel positioner fitted, accurate working is possible even for ferrules

with a small cross-section. The swivel positioner can be attached to the front or back of the tool to permit optimum right-handed and left-handed use of the tool. The small width of the handle, the low weight and the ergonomic, non-slip soft grips guarantee excellent handling of the tool.

Weight: 500 g
Tools: with positioner
Info: for unisolated contacts
for isolated contacts

Length mm	Profile	DU	Article no.
215	$\langle \rangle$	1	95942365







#### **Squeeze Pliers**



Example:

The squeeze pliers are suitable for work on non- insulated cable lugs (DIN 46234, DIN 46230, DIN 46341) with closed crimp sleeves. The unlockable lock system and ergonomically formed soft hand grips ensure work is comfortable.

Cross section: 0,1 to 0,35 mm² 0,5 to 1,0 mm² 1,5 to 2,5 mm² 4 to 6 mm²

10 to 16 mm<sup>2</sup> Ring Connector 470 g Crimp form: W-shaped Info: for unisolated contacts

Length mm	Profile		DU	Article no.
220		JEW.	1	95942059

#### **Crimping pliers**



Cross section: Plug type:

Plug type:

Weight:

0,13 to 2,5 mm<sup>2</sup> Round Connector Sleeve Round Plug BladeTerminal Sleeve

BladeTerminal

Pliers head surface: burnished
Weight: 200 g
WxH: 60 x mm
Tool Handle Colour: grey
Info: for unisolated contacts

Length mm	Profile		DU	Article no.
225	$\bigcirc$	NEW.	1	90942242

#### Release Pliers, hose line





Material: CrMo 4130 WxH: 94 x 202 mm (chrome-molybdenum 4130)


Length mm	DU	Article no.
202	1	95922003



# CrimPro 10

#### **Crimping Pliers**





The CrimPro 10 offers a large range of processing options. Professional crimping precision for all common contacts thanks to linear die

crimping. Ergonomic soft-hand grip also ensures fatigue-proof work. Inserts can be changed without additional tools.

Tools: Basic pliers without insert

Length mm			Article no.
155		1	95942330
210		1	95942331
Accessories	see	DU	
Crimping Pliers Insert	Katalog08	1	95942332
	Katalog08	1	95942346
	Katalog08	1	95942347
Crimping Pliers Insert (ABS - 24V)	Katalog08	1	95942350
	Katalog08	1	95942351
	Katalog08	1	95942354
	Katalog08	1	95942357
Crimping Pliers Insert (AMPTyco MT I   AMPTyco MT II   AMPTyco JPT)	Katalog08	1	95942345
Crimping Pliers Insert (AMPTyco MT I ELA   AMPTyco MT II ELA   AMPTyco JPT ELA)	Katalog08	1	95942348
Crimping Pliers Insert (AMPTyco SPT 5,8 ELA)	Katalog08	1	95942126
Crimping Pliers Insert (AMPTyco Superseal)	Katalog08	1	95942349
Crimping Pliers Insert (GHW DFK 2)	Katalog08	1	95942353
Crimping Pliers Insert (GHW MDK 5   AMPTyco JPT)	Katalog08	1	95942352
Crimping Pliers Insert (GHW MDK 5 Plus   GHW RSA 2 Plus)	Katalog08	1	95942359
Crimping Pliers Insert (KOSTAL MLK 1,2)	Katalog08	1	95942335
Crimping Pliers Insert DT (Deutsch DT   Deutsch DTM)	Katalog08	1	95942358







#### CrimPro 30

#### **Crimping Pliers**







The crimping pliers CrimPro 30 fulfil the highest demands for quality and functional use. Intended for industrial use, different crimp sets can be used to process cross-sectional areas of 0.1 to 25 mm². Professional crimping precision for all common contacts thanks to linear die crimping. The double guide system guarantees an even application of clamping force and pre-

Tools: Basic pliers without insert

cise, torsion-resistant guiding in all profiles, thus ensuring that even the smallest tolerances are maintained. The unlockable positive lock and an integrated fold positioner enable optimal fixing of the contacts. An ergonomic soft-hand grip ensures fatigue-proof work.

Length mm			Article no.
220			95942166
270		1	95942164
Accessories	see	DU	
Crimping Pliers Insert	Katalog08	1	95942119
	Katalog08	1	95942120
	Katalog08	1	95942161
	Katalog08	1	95942162
	Katalog08	1	95942177
	Katalog08	1	95942178
	Katalog08	1	95942179
	Katalog08	1	95942187
	Katalog08	1	95942188
Crimping Pliers Insert (ABS - 24V)	Katalog08	1	95942185
	Katalog08	1	95942186
Crimping Pliers Insert (AMPTyco JPT   AMPTyco MCP 2,8)	Katalog08	1	95942192
Crimping Pliers Insert (AMPTyco JPT ELA)	Katalog08	1	95942193
Crimping Pliers Insert (AMPTyco MCP 1,5 ELA)	Katalog08	1	95942143
Crimping Pliers Insert (AMPTyco MCP 1,5)	Katalog08	1	95942142
Crimping Pliers Insert (AMPTyco MQS ELA)	Katalog08	1	95942182
Crimping Pliers Insert (AMPTyco MQS)	Katalog08	1	95942181
Crimping Pliers Insert (AMPTyco MT I   AMPTyco MT I ELA   AMPTyco MT II   AMPTyco MT II ELA)	Katalog08	1	95942190
Crimping Pliers Insert (AMPTyco Superseal)	Katalog08	1	95942189
Crimping Pliers Insert (GHW DFK 2)	Katalog08	1	95942194
Crimping Pliers Insert (GHW MDK 5)	Katalog08	1	95942195
Crimping Pliers Insert (KOSTAL DLK 1,2)	Katalog08	1	95942147
Crimping Pliers Insert (KOSTAL LKS 1,5 ELA)	Katalog08	1	95942130
	Katalog08	1	95942131
	Katalog08	1	95942173
Crimping Pliers Insert (KOSTAL LKS 1,5 ELA-U)	Katalog08	1	95942168
Crimping Pliers Insert (KOSTAL LKS 1,5)	Katalog08	1	95942180
Crimping Pliers Insert (KOSTAL MLK 1,2 ELA)	Katalog08	1	95942141
Crimping Pliers Insert (KOSTAL MLK 1,2 ELA-U)	Katalog08	1	95942171
	Katalog08	1	95942196
Crimping Pliers Insert (KOSTAL MLK 1,2)	Katalog08	1	95942163
	Katalog08	1	95942167
Crimping Pliers Insert (KOSTAL MQ 0,6)	Katalog08	1	95942148
	Katalog08	1	95942149
Crimping Pliers Insert (KOSTAL SLK 2,8   KOSTAL SLK 2,8 ELA)	Katalog08	1	95942169
Crimping Pliers Insert (KOSTAL SLK 2,8 ELA)	Katalog08	1	95942145
	Katalog08	1	95942151
	Katalog08	1	95942172
Crimping Pliers Insert (KOSTAL SLK 2,8)	Katalog08	1	95942144
	Katalog08	1	95942150
	Katalog08	1	95942170
Crimping Pliers Insert (KOSTAL SLK 5,8 ELA)	Katalog08	1	95942174
	Katalog08	1	95942183
Crimping Pliers Insert (KOSTAL SLK 5,8)	Katalog08	1	95942176
	Katalog08	1	95942184

# CrimPro 35

#### **Crimping Pliers Set**



Example:





The CrimPro 35 crimping pliers are suitable for a wide range of applications. The tool's precise guidance slot guarantees high-quality results. The pliers are made from high-tensile steel. Parts which are subject to particular stress are specially annealed. The inserts can be changed easily. Thanks to the patented crimping insert fixing, the insert pairs can be easily and accurately interchanged, and an additional guidance slot is provided on the tool. The CrimPro 30 series inserts are compatible but can only be used without a positioner. The Crim-

Cross section: Plug type:

0,1 to 10 mm² BladeTerminal BladeTerminal Sleeve Ring Connector Pro 35 requires a minimum of effort to operate due to its optimal force transmission characteristics. The crimping pliers set, with its insulation and separation mechanism, serves to process common connectors using the three crimping inserts contained in the set.

- insulated flat plugs and flat connector sleeves
- non-insulated flat plugs and flat connector sleeves
- non-insulated ring cable fittings in line with DIN 46 234

Info:

for isolated contacts for unisolated contacts

Profile	DU	Article no.
	1	95942364











#### **AirGuard**

#### **Programming-/Diagnostic Unit, TPMS**







The AirGuard is a programming and diagnostic device. It allows work to be carried out directly on the vehicle whilst offline. The vehicle database, with a coverage of 80-90%, is stored in the device itself. Updates are available free of charge from our website. The AirGuard is able to read out all sensor types found on the market. Then, it is able to automatically or manually duplicate the read data to the Herth+Buss wheel sensors. Programming a new

Screen Diagonal: 2,5 Inch
Terminal/Clamp: with USB socket

sensor ID is also possible, as well as the wireless reprogramming of the sensor ID of activated Herth+Buss wheel sensors whilst fitted.

- Read-out of own/third-party sensors according to integrated database
- Programming of Herth+Buss wheel sensors according to integrated database
- free updates
- vehicle coverage of 80-90%
- vehicle data directly on the device

Gauge: with LCD display Info: with charger

			Article no.
		1	95990001
Accessories	see	DU	
OBD Adapter, TPMS AirGuard	Katalog08	1	95990003
Toolbox AirGuard	Katalog08	1	95990001010
Valve Repair Set (TPMS) AirGuard	Katalog08	4	70699433012
Valve, TPMS	Katalog13	1	70699433013
AirGuard	Katalog13	1	70699433014
	Katalog13	1	70699434013
	Page 57	1	70699434
AirGuard	Page 57	1	70699443





#### **AirGuard**

#### Wheel Sensor, TPMS



Herth+Buss wheel sensors can be used in all vehicles that have a tyre pressure monitoring system installed as standard. The AirGuard is required for programming and adjustment to the vehicle concerned. This process only takes between 5 and 15 seconds per sensor. An outstanding feature of the Herth+Buss wheel sensors: the original serial/ID number can be copied from the "old" sensor to the new one, or can be reassigned. In addition, the wheel sensors can be rewritten, used in aluminium and

to Tightening torque: 4 Nm Material: Aluminium Pressure: to 9 bar steel rims and wirelessly activated. The sensors can be ordered individually and are supplied with the complete valve in standard silver. A valve repair kit is also available, as are replacement valves in silver and black.

- one for all: optimum stockage with just one universal wheel sensor
  - valves with adjustable angles
- for steel or aluminium rims
- certification up to 250 km/h
- battery service life: 3-7 years

Weight: 46 g only in connection with: 95990001 Info: with battery with pressure sensor

with integrated air temperature sensor with seal with box nut with screw with valves

Frequency Range MHz	Information Transfer		DU	Article no.
433	Radio		1	70699443
Content			QU	
Valve, TPMS AirGuard			1	70699433013
Accessories		see	DU	
Programming-/Diagnostic Unit, TPMS AirGuard		Page 56	1	95990001
Valve Repair Set (TPMS) AirGuard		Katalog08	4	70699433012
Valve, TPMS AirGuard		Katalog13	1	70699433014

#### AirGuard

#### Wheel Sensor, TPMS



This snap-in wheel sensor can be installed in both light alloy rims and steel rims and can be activated wirelessly. Please note that the permissible maximum speed is restricted to 210 km/h. Supplied with a rubber valve.

Herth+Buss wheel sensors can be used in all vehicles that have a tyre pressure monitoring system installed as standard. The AirGuard is required for programming and adjustment to the vehicle concerned. This process only takes between 5 and 15 seconds per sensor. An outstanding feature of the Herth+Buss wheel sensors: the original serial/ID number can be copi-

Material: Steel Elastomer Pressure: to 9 bar Weight: 36 g

ed from the "old" sensor to the new one, or can be reassigned. In addition, the wheel sensors can be rewritten, and can be used in aluminium and steel rims. The sensors can be ordered individually and are supplied with a complete valve. A replacement valve is also available.

- one for all: optimum stockage with just one universal wheel sensor
- for steel or aluminium rims
- certification up to 210 km/h
- battery service life: 3-7 years

only in connection with: 95990001 with battery with pressure sensor

with integrated air temperature sensor with screw with valves

Frequency Range MHz	Colour	DU	Article no.
433		1	70699434
Content		QU	
Valve,TPMS AirGuard		1	70699434013
Accessories	see	DU	
Programming-/Diagnostic Unit, TPMS AirGuard	Page 56	1	95990001



#### **AirGuard**

#### **Programming-/Diagnostic Unit, TPMS**

The starter set already contains the programming /diagnostic device, TPMS AirGuard and four wheel sensors. This makes it the perfect TPMS starter set.




Info: with pressure sensor with valves

Frequency Range MHz			Article no.
433		1	95990004
Content		QU	
Programming-/Diagnostic Unit, TPMS AirGuard		1	95990001
Wheel Sensor, TPMS AirGuard		4	70699443
Accessories	see	DU	
OBD Adapter, TPMS AirGuard	Katalog08	1	95990003
Valve Repair Set (TPMS) AirGuard Katalog08			
	Katalog08	4	70699433012
AirGuard Valve, TPMS	Katalog08 Katalog13		70699433012 70699433013
AirGuard	, and the second	1	
AirGuard Valve, TPMS	Katalog13	1	70699433013
AirGuard Valve, TPMS	Katalog13 Katalog13	1	70699433013 70699433014

#### **AirGuard**

#### **Programming-/Diagnostic Unit, TPMS**





Info: with OBD connector

			Article no.
		1	95990005
Content		QU	
OBD Adapter, TPMS AirGuard		1	95990003
Programming-/Diagnostic Unit, TPMS AirGuard		1	95990001
Accessories	see	DU	
Valve Repair Set (TPMS) AirGuard	Katalog08	4	70699433012
Valve, TPMS	Katalog13	1	70699433013
AirGuard	Katalog13	1	70699433014
	Katalog13	1	70699434013
Wheel Sensor, TPMS	Page 57	1	70699434
AirGuard	Page 57	1	70699443

#### SelectH2

#### Leakage Detector, air conditioning







Selective hydrogen gas detector for effective and environmentally friendly leak detection in air- conditioning and cooling systems using forming gas. The SelectH2 is fitted with a suction pump and two sensors. These operate like an artificial nose and suck in the test gas. With the SelectH2 you have a time-saving and environmentally sustainable alternative solution, which can be used for testing even large HGV and bus air-conditioning systems economically. The forming gas 95/5 (95% nitrogen, 5% hydrogen) is also used as inert gas in welding and is generally readily available from any gas retailer. The leak detection method using forming gas also complies fully with directive 2006/40/EU on emissions from air- conditioning systems in motor vehicles. The ma-

Long gooseneck: 320 mm Head Width: 14 mm Housing Type: Aluminium Housing WxHxD: 52 x 178 x 35 mm

nufacturer recommends annual calibration to guarantee the high precision of the device in the long term.

- maximum hit rate even with the smallest
- recognise defective heat exchangers even without removing the dashboard
- only reacts to hydrogen and therefore prevents misdiagnoses due to oil and petrol
- automatic zero-point calibration in fresh air
- concentration-dependent signal
- automatic sensor check with error detecti-
- plastic case with cushioned lid and gasfree insert (important for storage)

Workshop Equipment: for measurement of the hydrogen concentration

with integrated suction pump

Gauge: with illuminated LCD

display with LED display

Info: with acoustic alarm

				Article no.
			1	95980002
Content	Diameter mm	Plug Type	QU	
Power Supply SelectH2	3,5	Round Plug	1	95980002001
Accessories		see	DU	
Adapter, air conditioning service unit		Katalog08	1	95980027002
SelectH2	SelectH2		1	95980027003
		Katalog08	1	95980027004
		Katalog08	1	95980027005
		Katalog08	1	95980027006
Cylinder Pressure Regulator SelectH2		Katalog08	1	95980028002
Filler Hose Set, air conditioning service unit SelectH2		Katalog08	1	95980027001
Installation Aid Set, air conditioning service unit SelectH2		Page 61	1	95980027







# Leakage Detector, air conditioning

#### SelectH2 mini

#### Leakage Detector, air conditioning





Selective hydrogen gas detector for effective and environmentally friendly leak detection in air- conditioning and cooling systems using forming gas. The SelectH2 mini is equipped with two sensors (unique dual-sensor system). The device operates with diffusion technology and detects the hydrogen concentration in the gas cloud surrounding the leak. With the SelectH2 mini, you have a time-saving and environmentally sustainable alternative solution which can be used for testing even large HGV and bus air- conditioning systems economically. The forming gas 95/5 (95% nitrogen, 5% hydrogen) is also used as a shielding gas in welding and is generally readily available from any gas retailer. The leak detection method using forming gas also complies fully with directive 2006/40/EU on emissions from air- con-

Long gooseneck:320 mmHousing Type:Synthetic Material HousingRequired applian-Nickel Metal Hydrid Batteryce battery:(NiMH)WxHxD:44 x 170 x 40 mm

ditioning systems in motor vehicles. The manufacturer recommends annual calibration to guarantee the high precision of the device in the long term.

- high hit rate even with the smallest leaks
- recognise defective heat exchangers even without removing the dashboard
- only reacts to hydrogen and therefore prevents misdiagnoses due to oil and petrol vapours
- automatic zero-point calibration in fresh air
- concentration-dependent signal
- automatic sensor check with error detection
- integrated LED light
- plastic case with cushioned lid and gasfree insert (important for storage)

Workshop Equipment: for measurement of the hydrogen concentration

Gauge: with illuminated

LCD display with battery status indicator

Info: with integrated work light

with charger with acoustic alarm with case

Diameter mm				Article no.
2,5			1	95980019
Content	Content Diameter Plug Type mm			
Power Supply	2,5	Round Plu	ıg 1	95980995
Accessories		see	DU	
Adapter, air conditioning service unit		Katalog0	08 1	95980027002
SelectH2	SelectH2		08 1	95980027003
		Katalog(	08 1	95980027004
			08 1	95980027005
		Katalog(	08 1	95980027006
Connector/Distributor Piece, compressed air syste SelectH2	em	Katalog(	08 1	95980027008
Cylinder Pressure Regulator SelectH2		Katalog(	08 1	95980028002
Filler Hose Set, air conditioning service unit SelectH2		Katalog(	08 1	95980027001
Installation Aid Set, air conditioning service unit SelectH2		Page 61	1	95980027





#### SelectH2

#### Leak Search Set, Air Conditioning







Selective hydrogen gas detector for effective and environmentally friendly leak detection in air- conditioning and cooling systems using forming gas. The SelectH2 is fitted with a suction pump and two sensors. These operate like an artificial nose and suck in the test gas. With the SelectH2 you have a time-saving and environmentally sustainable alternative solution, which can be used for testing even large HGV and bus air-conditioning systems economically. The forming gas 95/5 (95% nitrogen, 5% hydrogen) is also used as inert gas in welding and is generally readily available from any gas retailer. The leak detection method using forming gas also complies fully with directive 2006/40/EU on emissions from air- conditioning systems in motor vehicles. The manufacturer recommends annual calibration to guarantee the high precision of the device in the long term.

- maximum hit rate even with the smallest
- recognise defective heat exchangers even without removing the dashboard
- only reacts to hydrogen and therefore prevents misdiagnoses due to oil and petrol
- automatic zero-point calibration in fresh air
- concentration-dependent signal automatic sensor check with error
- detection
- plastic case with cushioned lid and gasfree insert (important for storage)

			QU	DU	Article no.
		UEN	Set	1	95980028
Content	Diameter mm	Plug Ty	ре	QU	
Adapter, air conditioning service unit				1	95980027004
SelectH2				1	95980027005
Cylinder Pressure Regulator SelectH2				1	95980028002
Installation Aid Set, air conditioning service unit SelectH2				1	95980027
Leakage Detector, air conditioning SelectH2				1	95980002
Power Supply SelectH2	3,5	Round	Plug	1	95980002001
Toolbox SelectH2				1	95980028001
Accessories		see		DU	
Adapter, air conditioning service unit SelectH2		Katal	og08	1	95980027006





www.herthundbuss.com/channel

#### SelectH2

Installation Aid Set, air conditioning service unit



Number of ports: Outer thread: 1/4 Inch Port Thread: SAE

Operating pressure bar			Article no.
to 38		1	95980027
Content		QU	
Adapter, air conditioning service unit		1	95980027002
SelectH2			95980027003
Filler Hose Set, air conditioning service unit SelectH2			95980027001
Accessories	see	DU	
Adapter, air conditioning service unit	Katalog08	1	95980027004
SelectH2	Katalog08	1	95980027005
	Katalog08	1	95980027006
Connector/Distributor Piece, compressed air system Katalog08 SelectH2		1	95980027008
Cylinder Pressure Regulator SelectH2	Katalog08	1	95980028002



#### **AirClean**

Spray Gun, air conditioning cleaner/disinfectant





With AirClean, we are expanding our portfolio of A/C system maintenance products. In addition to leak detection, AirClean allows us to offer the option of disinfecting the vehicle and its A/C system without a great deal of effort and without harming the environment. AirClean is suitable for all vehicles, cars, vans, HGVs, mobile homes etc.

How much air-conditioning cleaner is required

Hose length:

Weight:

for each application and each type of vehicle? The consumption rates for air-conditioning cleaner are as follows:

- Small car: application time 5 minutes; consumption 70 ml
- Medium-sized car: application time 10 minutes, consumption 100 ml
- Van/SUV/minibus: application time 12 minutes; consumption 120 ml

with hose Info: with handle

		DU	Article no.
	uer	1	95921003
Accessories	see	DU	
Air Conditioning Cleaner/-Disinfecter AirClean	Page 62	1	95923008
for article number			Ģ
95923008			

2,5 m

600 g



Air Conditioning Cleaner/-Disinfecter



AnoKath is a powerful oxidising agent made from water and sodium chloride. The agent is used to disinfect vehicle A/C systems or the vehicles themselves with the help of the special AirClean cold nebulisers. It reliably reduces

germs, viruses and bacteria. The disinfection process using AnoKath is based on minerals.

Material: Plastic

Operating temperature °C	Ambient temperature °C	Contents ml	DU	Article no.
20 to 25	5 to 25	1000	1	95923008
Accessories	see	DU		
Spray Gun, air conditioning cleaner/-disinfectant AirClean			1	95921003

# TesTip Test Lead Set







TesTip is a set of different measuring cable sets, which enables simplified troubleshooting and secure signal pick-up through direct contact in electric vehicle components. The 94-part case set contains various adapters (measuring cable sets). The set also includes polarity tester which can be used to test Hall and photo-

sensors and determine positive or earth- controlled injectors. Measuring potentiometers for checking temperature sensors, fuel sensors and throttle valve position sensors are included. The contained measuring resistors enable airbag circuits to be checked. All individual components can be adjusted.

				Quanti- ty	DU	Article no.
				94	1	95980778
Content	Dia- meter mm	Socket Width mm	Plug Type		QU	
Multimeter Holding		0,8	BladeTerminal		3	95980778018
Wire TesTip		0,8	BladeTerminal	Sleeve	3	95980778019
		1,2	BladeTerminal		4	95980778020
		1,2	BladeTerminal	Sleeve	4	95980778021
		2,0	BladeTerminal		4	95980778022
		2,0	BladeTerminal	Sleeve	4	95980778023
		2,5	BladeTerminal		3	95980778024
		2,5	BladeTerminal	Sleeve	3	95980778025
		3,0	BladeTerminal		4	95980778026
		3,0	BladeTerminal	Sleeve	4	95980778027
		5,0	BladeTerminal		3	95980778028
		5,0	BladeTerminal	Sleeve	3	95980778029
		6,0	BladeTerminal		3	95980778030
		6,0	BladeTerminal	Sleeve	3	95980778031
	1,5		Round Connect Sleeve	tor	3	95980778011
	1,5		Round Plug		3	95980778010
	2		Round Connect Sleeve	tor	3	95980778013
	2		Round Plug		3	95980778012
	3,5		Round Connect Sleeve	tor	3	95980778015
	3,5		Round Plug		3	95980778014
	4		Round Connect Sleeve	tor	3	95980778017
	4		Round Plug		3	95980778016
	4,5				4	95980778008
Plug Distributor TesTip					2	95980778007
Polarity Tester TesTip					2	95980778002
Potentiometer TesTip					2	95980778001
Probe, multimeter					2	95980778005
TesTip					4	95980778006
					2	95980778009
SRS Plug, test resistor TesTip					2	95980778003
Terminal, electric universal parts TesTip					2	95980778004







#### Multimeter



The digital multimeter is an essential assistant in every workshop. It measures electrical values such as voltages and frequencies. The multimeter is also designed for temperature measurement in air- conditioning systems. It has automatic or manual measurement settings. It has a Data Hold function, i.e. various readings can be frozen during the measurement process and retrieved as and when required. You can also use the multimeter to detect the cam angle of the ignition timer shaft on ignition timer systems of all standard fourstroke multi-cylinder engines. The same app-

Duty cycle: 5 to 95 % Registration Type: CE approved Required appliance battery: 9V Block WxHxD: 83 x 165 x 47 mm

lies for reading engine speeds. It has an clear, easy-to-read illuminated LCD display. The multimeter can withstand knocks and dropping because there are no moving parts to damage. It is therefore ideal for intensive workshop use.

- automatic or manual selection of measurement range
- automatic switch-off after 30 minutes idle
- values saved (data hold)
- cam angle and speed measurement
- delivery includes measurement cable, temperature sensor and battery

Weight: 370 g Gauge: with illuminated LCD display Info: with diode test function with continuity test function



Measurement range (AC)	Measuremer range (DC) V	nt	Measure- ment range Ω		Measure- ment range Hz		leasure- lent range	DU	Article no.
4 40 250	0,4 4 40 250		400 Ohm to 40 MOhm	)	5 Hz to 200 kHz		0 °C to 1000 °C	1	95980775
Content		Ra A	ited current		lumber of Pole erminal	es	Diameter mm	QU	
Fuse		0,!	5				5	1	50295044
Temperature Probe, multi- meter			2			1	95980775001		
Accessories							see	DU	
Ampere Pliers Claw 400						Page 65	1	95980785	
Test Lead Set TesTip							Page 63	1	95980778





www.herthundbuss.com/channel

# **Claw 100**

**Ampere Pliers** 



Especially suited to precise measurements in the lower current area. This allows closed current measurements to be conducted without having to separate the circuit.

automatic selection of measurement range

automatic switch-off after 15 minutes idle values saved (data hold) delivery includes measuring cable and bag

Registration Type: CE approved GS checked AAA (Micro) appliance battery: Nickel Metal Hydrid Battery (NiMH)

WxHxD: 71 x 226 x 38 mm Weight: 200 g Gauge: with LCD display Info: with diode test function with continuity test function

Measur ment ra (AC) V	Measure- ment range (DC) V	Measure- ment range (AC) A	Measure- ment range (DC) A	$\begin{array}{c} \text{Measure-} \\ \text{ment range} \\ \Omega \end{array}$	DU	Article no.
4 40 400 600	0,4 4 40 400 600	40 100	40 100	400 Ohm to 40 MOhm	1	95980776







#### **Claw 400**

#### **Ampere Pliers**





The clamp meter is suitable for measuring high flows up to 400 amperes.

- measurement of AC/DC current
- with zero point key
- bag included in delivery

Required appliance battery:9V Block<br/>73 x 186 x 40 mmadditionally required parts:Multimeter<br/>Gauge:Multimeter<br/>with battery statusCable Length:2,3 mindicatorWeight:300 gInfo:with banana plug

Measurement range (AC) A	Measurement range (DC) A		DU	Article no.
40 400	40 400	1	95980785	
Accessories		see	DU	
Multimeter		Page 64	1	95980775



#### PlusMinus 3-28

#### **Voltage Detector**





The voltage detector PlusMinus 3-28 is compatible with electronic components like engine control units, sensors etc. An earth line or -terminal is not required.

 Direct current:
 3 to 28 V
 Required appliance battery:
 N (Lady)

 Registration Type:
 CE approved Surface:
 Chromed Housing Type:
 Metal Housing
 Gauge:
 with LED display with acoustic

 Housing Type:
 Metal Housing
 Info:
 with acoustic

Length mm	Diameter mm	DU	Article no.
150	20	1	90940110



#### HeatGun

#### **Hot Air Dryer**





The HeatGun is an indispensable aid for many applications and is suitable for professionally working with shrink tubing and shrink connectors for example. The various attachments ensure greater precision and accurate control of the hot air to suit the application concerned. Further features include:

infinitely variable temperature regulation

six blower speed settings

LCD temperature display

stand for stationary working supplied complete with four different attachments

Input Voltage: Mains Cable Length: 230 V 1,8 m Rated Power: with LCD display 2000 W Gauge:

Temperature range °C	Connector	DU	Article no.
+50 to +600	-	1	95920000
Content		QU	
Attachment Set, hot air dryer HeatGun		1	95920000001

#### **Burner**

#### **Gas Soldering Torch**







Thanks to the adjustable gas supply and the attachments included in the scope of delivery, the burner is suitable for a wide variety of operations, such as for professional heating of shrink tubing or soldering in cable lugs.

- with piezo ignition
- refilling with commercially available

butane gas cartridges for cigarette lighters

- with stand
- inspection port for checking gas level including solder wire coil (lead-free), sponge, various attachments and a handy plas-

Operating time to:

75 min.

Fuel Tank Volume:

30 ml

Solder Temperature °C	Flame temperature °C	Hot Air Temperature °C	DU	Article no.
450	1300	600	1	95921001
Content	QU			
Attachment Set, gas	1	95921001001		

12 ml

#### **Gas Soldering Torch**



Solder Temperature °C	Flame temperature °C	Hot Air Temperature °C		DU	Article no.
350	1300	550	SER	1	95921000
Accessories			see	DU	
Attachment Set, gas soldering torch			Katalog08	1	95921001001

Fuel Tank Volume:

60 min.

#### **CrankPrint**

#### Tester, battery



This testing unit has been developed for testing starter batteries and for testing the starter and charge system in motor vehicles. Thanks to the advanced conductivity measurement method, the cold- start performance and/or the general state (starting capability) of a starter battery can be determined precisely, reliably and safely without placing an unnecessary strain on it. Alongside vehicle workshops, users also include manufacturers of automobi-

Operating time to:

Rated Voltage: 12 V 9V Block Required appliance battery: 102 x 245 x 64 mm WxHxD:

les and batteries in addition to battery dealers. It is suitable for AGM, spiral, flat-plate, gel, EFB and conventional wet-cell batteries.

- With an integrated thermal printer
- Direct detection of defective battery cells
- Automatic temperature compensation
- Reverse polarity protection for the appliance and battery
- Also tests discharging batteries
- Saves the last 100 test results

Cable Length: 1,08 m Workshop Equipment: with integrated thermal printer

with reverse polarity protection

Gauge: with illuminated LCD display

one-man operation via radio, saving a lot

suitable for CAN Bus Check Control Sys-

automatic switch-off after 5 minutes idle

Vehicle and trailer can be tested independently of each other

Measurement range according to SAE CCA	Language Version	Test s	tandard	DU	Article no.
100 to 2000	English German Spanish Italian French	SAE DIN EN JIS IEC GB MCA BCI		1	95972081
Content			Length m	QU	
Paper Roll, battery tester			6,4	1	95972081001

of time

tem

# **Blinker**

#### Testing Unit, towbar socket



The indicator enables both the assignment of the trailer socket and the lighting function of the trailer to be checked by just one person. The tester replaces and simulates the towing vehicle or the trailer as desired. The user can have the lighting signals of the vehicle displayed on the remote control or use the remote control to activate all lights on the trailer.

12 V
7 termina
13 termina
1724
11446
72570
72577

Registration Type:

Battery: **Trailer Hitch:** for trailer socket/trailer con-Gauge: Info:

CE approved

Information Transfer	DU	Article no.
Radio	1	95980571

**AGM Battery** 

with remote control

nector with LED display



## >> REANIMATOR

#### For quick starters who want something extra!

Our Reanimator starting aid devices make starting the vehicle possible, even with a removed or defective battery. The battery in the unit allows the vehicle to be started from its own power.









	Reanimator Surge	Reanimator 1400	Reanimator Compact	Reanimator 2300
Start Aid Device	95980800	95980700	95980801	95980804
Rated Voltage	12 V	12 V	12 V	12 V
Peak Current	800 A	1400 A	1600 A	2300 A
Start Current	400 A	700 A	450 A	900 A
Gauge	with LED-display, load status display	with LED-display, battery status indicator, load status display	with LED-display, battery status indicator, load status display	with digitaler display, battery status indicator, load status display
Cable Length	330 mm	420 mm	450 mm	1590 mm
Cable Cross Section	13 mm <sup>2</sup>	20 mm <sup>2</sup>	16 mm <sup>2</sup>	21 mm <sup>2</sup>
Battery	-	LFP Battery (LiFePO4)	AGM-Battery	AGM-Battery
Battery Capacity	-	8 Ah	14 Ah	22 Ah
Weight	2.0 kg	3.5 kg	6.0 kg	10.8 kg
Combi Switch Function	On/Off switch	On/Off switch	-	On/Off switch
Terminal/Clamp	with USB socket	with USB socket	with USB socket	with USB socket
with cigarette lighter socket				
with cigarette lighter plug	•			
reverse polarity protection				
with integrated work light				
with capacitor				
Scope of application				
Suitable for				<b>€</b>
				•
				- F

# » REANIMATOR







	Reanimator Hybrid	Reanimator 4600	Reanimator Trolley
Start Aid Device	95980802	95980805	95980803
Rated Voltage	12 V	12/24 V	12/24 V
Peak Current	3850 A	4600 A(12 V)/ 1800 A(24 V)	6200 A(12 V)/ 3100 A(24 V)
Start Current	1350 A	2300 A(12 V)/ 900 A(24 V)	2340 A(12 V)/ 1170 A(24 V)
Gauge	with LED-display, battery status indicator, load status display	with digitaler display, battery status indicator, load status display	with digital-display, battery status indicator, load status display
Cable Length	800 mm	1590 mm	1700 mm
Cable Cross Section	25 mm <sup>2</sup>	21 mm <sup>2</sup>	50 mm <sup>2</sup>
Battery	AGM-Battery	AGM-Battery	AGM-Battery
Battery Capacity	22 Ah	22 Ah	50 Ah
Weight	11.7 kg	18.0 kg	35.7 kg
Combi Switch Function	On/Off switch	On/Off switch	On/Off switch, selector switch
Terminal/Clamp	-	with USB socket	-
with cigarette lighter socket			
with cigarette lighter plug			
reverse polarity protection			
with integrated work light			
with capacitor			
Scope of application			
Suitable for			<del></del>
	, — ·		
	<mark>—</mark> ₽		ş.



#### **Reanimator 1400**

#### **Start Aid Device**



Rated Voltage: 12 V Start Current: 700 A **Peak Current:** 1400 A **Battery Capacity:** 8 Ah IP-Code: IP 20 Registration Type: CE approved Battery: LFP Battery (LiFePO4) Terminal/Clamp: with USB socket **Output Voltage USB:** 5 V

Output current USB: 2100 mA

WxHxD: Width [mm] x 240 x
250 mm

Cable Length: 420 mm

Cable Cross Section: 20 mm²
Weight: 3,5 kg

Workshop Equipment: with reverse polarity protection

Combi Switch Function: On/Off Switch
Gauge: On/Off Switch
with LED display
with load status
display

Info:

with integrated
work light
with charger
with cigarette
lighter socket
with cigarette
lighter plug

		DU	Article no.
		1	95980700
Content		QU	
Battery Charger Reanimator 1400		1	95980700001
Accessories	see	DU	
Memory Saver Keeper 5	Page 72	1	95980706





www.herthundbuss.com/channel

## **Reanimator Compact**

#### **Start Aid Device**



A professional starting-aid battery for daily workshop use. This model is characterised by powerful performance despite its compact dimensions.

Very compact and very light

Rated Voltage: 12 V
Start Current: 450 A
Peak Current: 1600 A
Battery Capacity: 14 Ah
Battery: AGM Battery
Terminal/Clamp: with USB socket

- Powerful, maintenance-free and high-quality AGM battery
- With automatic high-frequency charger which is suitable for permanent connection

 WxHxD:
 180 x 290 x 170 mm

 Cable Length:
 450 mm

 Cable Cross Section:
 16 mm²

 Weight:
 6,0 kg

 Gauge:
 with LED display

with load status display with battery status indi-

cator

Surge protection: Yes

DU	Article no.
1	95980801

#### Reanimator 2300

#### **Start Aid Device**



Rated Voltage: 12 V Start Current: 900 A **Peak Current:** 2300 A Registration Type: CE approved Battery: **AGM Battery** Terminal/Clamp: with USB socket WxHxD: 340 x 410 x 140 mm Cable Length: 1,44 m

**Cable Cross Section:** 21 mm<sup>2</sup> Weight: 9,8 kg with digital display Gauge: with battery status indicator with load status display

Protection: 300 A Reverse polarity protection

Fuse Type: Melting Fuse

DU	Article no.
1	95980804



11,7 kg

# **Reanimator Hybrid**

**Start Aid Device** 



The stand-out feature of this model is its hybrid construction, which has two different energy stores. In addition to featuring a leakproof, high-performance AGM battery, the Reanimator Hybrid is also equipped with supercaps (ultracapacitors). The combination of

Rated Voltage: 12 V Start Current: 1350 A Peak Current: 3850 A **Battery Capacity:** 22 Ah Battery: **AGM Battery** WxHxD: 330 x 390 x 220 mm Cable Length: 800 mm Cable Cross Section: 25 mm<sup>2</sup>

these energy stores enables a very high inrush current - particularly in the starting range. Furthermore, the capacitors absorb the main loads, thus conserving the battery. As such, they have a positive effect on the battery's service life.

Weight: Workshop Equipment: with reverse polarity protection **Combi Switch Function:** On/Off Switch with LED display with load status display with battery status indicator Protection: 20 A 500 A Surge protection: Yes Fuse Type: Standard Automatic

Circuit Breaker Melting Fuse Info: with cigarette lighter socket

	DU	Article no.
🍠	1	95980802

#### **Reanimator 4600**

**Start Aid Device** 



Rated Voltage: 12 V 24 V Start current: 1800 A 900 A Peak current: 4600 A 2300 A Registration Type: CE approved Battery: **AGM Battery** Terminal/Clamp: with USB socket WxHxD: 340 x 410 x 200 mm

Cable Length: 1,46 m Cable Cross Section: 33 mm<sup>2</sup> Weight: 18,9 kg with digital display Gauge: with load status display with battery status indicator Protection: 500 A Reverse polarity pro-Yes tection: Melting Fuse Fuse Type:

	DU	Article no.
	1	95980805



#### **Reanimator Surge**

#### **Start Aid Device**



In contrast to conventional assisted start devices, this device does not have an internal battery. Very powerful capacitors instead serve as power accumulators. These can store and then dispense the power required to start the engine in a very short time. The device functions entirely off-grid and can even be charged using the residual power from the discharged

 Rated Voltage:
 12 V

 Start Current:
 400 A

 Peak Current:
 800 A

 Operating Mode:
 Capacitor Operation

 WxH:
 190 x 63 x mm

 Cable Length:
 330 mm

vehicle battery in the worst-case scenario.

- extremely fast charging
- compatible with all 12 V starting systems
- entirely maintenance-free
- microprocessor controller
- reliable spark suppression, no arcing
- suitable for use down to -40°C no loss of power in freezing conditions

Cable Cross Section: 13 mm²
Weight: 2 kg
Workshop Equipment: with reverse polarity

protection

**Gauge:** with LED display with load status display

**vith** hollow plug socket with cigarette lighter

socket

Length mm	DU	Article no.
235	1	95980800
Content	QU	
Charger Cable, cigarette lighter Reanimator Surge	1	95980800001

#### Flash CS120

#### **Battery Charger**



The to date most powerful battery charger from the Flash series and one of the strongest battery chargers on the market. The Flash CS120 battery charger is the perfect solution for charging batteries and supplying energy to the onboard power system during diagnostic

 Rated Voltage:
 12 V

 Max. Charging Current:
 120 A

 IP-Code:
 20

 Registration Type:
 CE approved

 WxHxD:
 350 x 450 x 150 mm

 Mains Cable Length:
 1,7 m

work and software updates. Any workshop with the CS120 battery charger can rely on being equipped for future energy requirements in the medium term. This charger features a regeneration mode and is also suitable for lithium batteries.

Charger Cable Length: 6 m
Cable Cross Section: 25 mm²
Weight: 8,8 kg
Regeneration mode: Yes
Gauge: with digital display
with LED display

DU	Article no.
1	95950005

#### Keeper 5

#### **Memory Saver**



The Keeper 5 power save system supplies the vehicle with power while the battery is being replaced to ensure that various settings, such as radio codes, seat memory etc., are retained.

simple connection via the OBD socket

can be used together with any standard start booster

 Rated Voltage:
 12 V
 Gauge:
 with LED display

 Version:
 OBD II
 Info:
 with cigarette lighter socket

 Cable Length:
 2,3 m

			DU	Article no.	
			1	95980706	
Content	Rated current A	Diameter mm	QU		
Fuse	5	6,3	1	50295150	
Accessories		see	DU		
Socket		Katalog04	1	51306346	
for article number					ķ
95980700					

#### Filler/Bleeder Unit, brake fluid



This tool is used to bleed brake or clutch hydraulics. For this purpose, the tool is connected to the hydraulic system via the compensating reservoir. The reservoir is pressurised by means of the integrated hand pump. On bleeding (on opening the bleeder nipple), the brake fluid is forced through the hydraulic pipes and replaced with an adequate

Hose length: 1 m Hose diameter: 7,5 mm Material: Plastic amount of fresh fluid.

- suitable for mobile use as no power or compressed- air connection is required
- one-man operation
- standard compressed-air connection, thus permitting the use of existing adapters
- supplied together with collector

Workshop Equipment: with hand pump Valve Type: With Pressure Relief Valve Quick Coupling Coupling type:

		auton coup	.9
Contents, storage container	DU	Article no.	

bar	I		<b>D</b> 0	Article IIO.
0 to 1,4	3	NEW.	1	J9300001







#### Vernier Calliper, brake disc thickness







Material: Aluminium

Measurement range mm	Measuring accuracy +/- mm	Length mm		DU	Article no.
0 to 50	0,25	395	NEW.	1	J9330000

#### Adapter, container (brake fluid filling)

Thread Size:

M79x3 **Surface**: M46,5x3

Anodized

Material:

Anodizet



	Qι	J DU	Article no.
	Se	t 1	J9300002
Accessories	see	DU	
Filler/Bleeder Unit, brake fluid	Page 73	1	J9300001
for article number			Ģ
J9300001			

Aluminium

1

#### Magnetic Lift



The magnetic lifter is ideally suited for safely removing oil drain screws. After the hot oil drain screw has been loosened slightly, it can be removed effortlessly using the magnetic attraction of the tool. This makes burning and

contamination a thing of the past.

Magnetic lift type: Flexible Info: for oil drain screw magnetic

Length mm	Diameter mm	DU	Article no.
285	17,9	1	95922001

#### **LED Shine Bump**

#### **Hand lamp**





If the area to be lit is small and requires focused light, the LED Shine Bump portable lamp is the perfect choice. Two lamps - a head lamp and a main lamp - are integrated in the lamp body. This means that the lamp can be used flexibly depending on the space requirements and Illumination angle. The removable

magnet is another useful feature. The magnet can be used to mount the lamp on a variety of different surfaces. It can be easily removed in situations where contact with magnet-sensitive areas, such as close to sensors, is to be avoided.

Input Voltage: 230 V Battery capacity: 1000 mAh Mounting Type: Light Design: LED Magnet Mount IP-Code: IP 65 Info: with charger Battery: with mini USB plug Li-Ion Battery with load status display

Length mm	Number of LEDs	Lumen Im	Burn Time Hrs.	Charging time Hrs.	DU	Article no.
185	1 2	45 90	3,5 6	1	1	99910215



#### **LED Shine Flex Pro**

#### **Hand lamp**





Rated Voltage:	12 V	Battery:	Li-Ion Battery
Light Design:	LED		with load status display
IP-Code:	IP 24	Mounting Type:	Magnet Mount
Material:	Plastic	Info:	with charger
			with hook
			with cigarette lighter socket

Length mm	Number of LEDs	Lumen Im	Burn Time Hrs.	Charging time Hrs.	DU	Article no.
230	5 21	50 150	4,5	3,5	1	99910212

#### Shine 3,5W

#### **Hand lamp**





Voltage: Rated Power: Light Design: IP-Code: Plug type:	230 V 3,5 W LED IP 20 Euro flat plug	Cable ID: Mains Cable Length: Mounting Type: Info:	H05RN-F 2x0,75mm <sup>2</sup> 5 m Glued with handle with hook
Plug type:	Euro flat plug		with hook

Length mm	Temperature range °C	Number of LEDs	Lumen Im	Connector	DU	Article no.
420	0 to +40	16	400	.W"	1	99910245



## **Electrics**

Control Unit, lights	79
Marten Repellent	78
Time Relay	80 - 81



#### **Shocker 80**

#### Marten Repellent



IP-Code:	IP 44	Info:	with LED
WxHxD:	70 x 45 x 50 mm		

Sound Level vel dB(A)	Rated Voltage V	Temperature range °C	Charging Rate mA	Ĺ	Cable ength nm	DU	Article no.
80	12	-40 to +82	20		00 00	1	59415053
Content				Rat V	ed Voltage	QU	
Marten Repellent Shocker 80				12		10	59415051
Accessories					see	DU	
Screw					Page 26	5	52285560

## Shocker 80 Marten Repellent



In order to achieve better protection against martens, a marten repellent should be installed on every entrance hole in the engine compartment. The installation location should be as deep as possible. The device operates in a 12-second cycle (see LED). The device should be installed so that the picture of the marten can be seen through the entrance hole. Should

there be multiple holes, a device should be installed on every side of the engine. The engine must be washed prior to installation or after each time a marten is present, in order to remove scent traces. With a power requirement of approx. 20 mA, the battery will not be discharged. The signal is inaudible to the human ear.

IP-Code: IP 44 Info: with LED

**WxHxD**: 70 x 45 x 50 mm

Sound Level vel dB(A)	Rated Voltage V	Temperature range °C	Chargi Rate mA		Cable Length mm	DU	Article no.
80	12	-40 to +82	40		300 600	1	59415051
Accessories			Voltage V	e see	DU		
Fuse				to 250	Katalog04	10	50295050
Screw					Page 26	5	52285560

## Shocker 110 Marten Repellent



More power – More protection – More safety A sound reflection system is used for the first time in a marten repellent. This makes it possible to achieve 360° emission. A convex cone is arranged above a piezoelectric loudspeaker with a NAWI membrane. The cone has the

This design generates a high noise pressure and a 360° emission. The system operates in approx. 12-second cycles (on/off). The engine must be washed before installing the device.

same shape and diameter as the membrane.

**WxHxD**: 70 x 92 x 50 mm **Info**: with LED

Sound Level vel dB(A)	Rated Voltage V	Temperature range °C	Charging Rate mA		able ength	DU	Article no.
110	12	-40 to +80	110	1,0	00	1	59415052
Accessories					see	DU	
Screw					Page 26	5	52285560

#### **Control Unit, lights**



Dummy resistance load for adapting LED trailer lights on vehicles with lamp monitoring. The failure of one LED unit is detected and the load is switched off.

- simple connection thanks to pre-installed cable with plug and socket
- LED failure is detected
- Short circuit is detected

IP-Code: IP 68
Information Suitable for CAN bus systems
Transfer:

Light Function:

for taillight (LED) for brake light (LED) for rear fog light (LED)

for reverse light (LED) for indicator (LED)

**DIN / ISO**: 1724 N-Typ

Controls	all	branches	with	shunt	resistors

- LED-Adapt must be mounted on a metallic surface
- It is not permissible to connect bulbs to the outlet
- Under certain circumstances, the short circuit protection may only shut off after several minutes

housing material:

WxHxD:
Aluminium
232 x 49,5 x 102 mm
Number of Poles:
7 terminal

Rated Voltage V	Temperature range °C	Cable Length m	Connector	DU	Article no.
12	-40 to +55	0,5 2,5		1	76121254

#### **Control Unit, lights**



Dummy resistance load for adapting LED trailer lights on vehicles with lamp monitoring. The failure of one LED unit is detected and the load is switched off.

- simple connection thanks to pre-installed cable with plug and socket
- LED failure is detected
- Short circuit is detected

IP-Code: IP 68
Information Suitable for CAN bus systems
Transfer:

Light Function: for taillight (LED) for brake light (LED) for rear fog light (LED)

for reverse light (LED) for indicator (LED)

DIN / ISO:

Controls all branches with shunt resistors

- LED-Adapt must be mounted on a metallic surface
- It is not permissible to connect bulbs to the outlet
- Under certain circumstances, the short circuit protection may only shut off after several minutes

housing material:AluminiumWxHxD:232 x 49,5 x 102 mmNumber of Poles:13 terminal

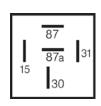
Rated Voltage	Temperature range	Cable Length	Connector	DU	Article no.
V	°C ,	m			
12	-40 to +55	0,5 2,5		1	76121255





#### **Time Relay**







With adjustable time relays with a switch-on delay, the precise delay time can be set within the selected time range using a potentiometer. There are five time ranges to choose from as standard. Function: operating voltage at termi-

nal 30. Voltage at terminal 15 means that the relay is switched on with a delay after the set time. If the voltage is removed from terminal 15, the relay switches off immediately.

Rated current: 10 A WxHxl
Terminal/Clamp: Supply terminal 15 Numb
IP-Code: IP 54 Info:

WxHxD:	30 x 40 x 30 mm
Number of Poles:	5 terminal
Info:	Switch-on delay

nal 30. Voltage at terminal 15 means that the

relay is switched on with a delay after the set time. If the voltage is removed from terminal 15, the relay switches off immediately.

30 x 40 x 30 mm

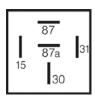
Switch-on delay

5 terminal

Plug type	Rated Voltage V	Port Type	adjustme sec	ent range	DU	Article no.
BladeTerminal	12	5 x 6,3 mm	1 to 30		1	75614203
			30 to 900	)	1	75614069
Accessories				see	DU	
Relay Socket				Katalog04	5	50290266

#### **Time Relay**







With adjustable time relays with a switch-on delay, the precise delay time can be set within the selected time range using a potentiometer. There are five time ranges to choose from as standard. Function: operating voltage at termi-

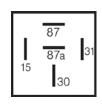
Rated current: 10 A WxHxD:
Terminal/Clamp: Supply terminal 30 Number of Poles:
IP-Code: IP 54 Info:

Plug type	Rated Voltage V	Port Type	adjustme sec	ent range	DU	Article no.
BladeTerminal	12	5 x 6,3 mm	1 to 30		1	75614205
			30 to 900	)	1	75614003
Accessories				see	DU	
Relay Socket				Katalog04	5	50290266



#### **Time Relay**







With adjustable time relays with a switch-off delay, the precise delay time can be set within the selected time range using a potentiometer. There are five time ranges to choose from as standard. Function: operating voltage at terminal 30. Voltage at terminal 15 means that the relay is switched on immediately. If the voltage

 Rated current:
 10 A

 IP-Code:
 IP 54

 WxHxD:
 30 x 40 x 30 mm

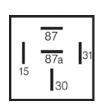
is removed from terminal 15, the relay is switched off after the set time has elapsed. In a time relay with diodes, the relay does not consume any closed current after being switched off due to the diode circuitry. Applications: delayed switch-off for fans and lighting

Number of Poles: 5 terminal Switch-off delay

Plug type	Rated Voltage V	Port Type	adjustme sec	ent range	DU	Article no.
BladeTerminal	12	5 x 6,3 mm	1 to 30		1	75614194
			30 to 900	1	1	75614001
Accessories				see	DU	
Relay Socket			Katalog04	5	50290266	

#### **Time Relay**







With adjustable time relays with a switch-off delay, the precise delay time can be set within the selected time range using a potentiometer. There are five time ranges to choose from as standard. Function: operating voltage at terminal 30. Voltage at terminal 15 means that the relay is switched on immediately. If the voltage

Rated current: 10 A
Terminal/Clamp: Supply terminal 30
IP-Code: IP 54

is removed from terminal 15, the relay is switched off after the set time has elapsed. In a time relay with diodes, the relay does not consume any closed current after being switched off due to the diode circuitry. Applications: delayed switch-off for fans and lighting

Plug type	Rated Voltage V	Port Type	adjustment range sec		DU	Article no.
BladeTerminal	12	5 x 6,3 mm	0 to 30	0 to 30 30 to 900		75614207
			30 to 900			75614005
Accessories				see	DU	
Relay Socket				Katalog04	5	50290266







# Lighting

Assortment, plastic bulb	89
Bulb	85 - 89
Bulb plug	84
Cable Repair Set, high-beam headlamp bulb	84

#### **Bulb plug**

Bulb Type: HB4 Info: with cable



Number of Poles terminal	Socket Version	Cable mm	Length	DU	Article no.
2	P22d PX22d	175		1	50390439
Accessories		Voltage V	see	DU	
Bulb HB4	•	12	Katalog06	1	89901129

#### **Bulb plug**

Bulb Type: НВ3 H12 Info: with cable



Number of Poles terminal	Socket Version	Cable mm	Length	DU	Article no.
2	P20d PZ20d PY20d	175		1	50390440
Accessories		Voltage V	see	DU	
Bulb H12		12	Katalog06	1	89901300
Bulb HB3			Katalog06	1	89901128

#### **Bulb plug**

Info:

Bulb Type: Н8 H11 H27W/2

H16 H27W/1 with cable



Number of Poles terminal	Socket Version	Cable I	Length	DU	Article no.
2	PGJ19-1 PGJ19-2 PGJ13 PG13 PGJ19-3	175		1	50390441
Accessories		Voltage V	see	DU	
Bulb H11		12	Katalog06	1	89901110
Bulb H27W/2			Katalog06	1	89901302
Bulb H8			Katalog06	1	89901168

#### RepCon

Cable Repair Set, high-beam headlamp bulb Cable Repair Set, main-beam headlamp bulb Cable Repair Set, fog light bulb



Bulb Type: Н9 Info: with socket housing with gaskets/seals with pipe

Number of Poles terminal	Cable Length mm	Connector	DU	Article no.
2	500		1	51277310



Bulb

Xenon





Socket Version: PK32d-2 Bulb Type: D1S (gas discharge tube)

Voltage V	Rated Power W	DU	Article no.
85	35	1	89901320

D<sub>1</sub>R

Bulb

Xenon





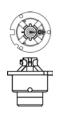
Socket Version: PK32d-3 Bulb Type: D1R (gas discharge tube)

Voltage V	Rated Power W	DU	Article no.
85	35	1	89901321

D2S Bulb

Xenon





Socket Version: P32d-2 Bulb Type: D2S (gas discharge tube)

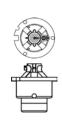
Voltage V	Rated Power W	DU	Article no.
85	35	1	89901220

D2R

Bulb

Xenon





Socket Version: P32d-3 Bulb Type: D2R (gas discharge tube)

Voltage V	Rated Power W	DU	Article no.
85	35	1	89901221








#### **D3S**

Bulb

Xenon





Socket Version: PK32d-5 Bulb Type: D3S (Gas Discharge Lamp)

Voltage V	Rated Power W	DU	Article no.
42	35	1	89901313

#### D<sub>3</sub>R

Bulb

Xenon





Socket Version:

PK32d-6 **Bulb Type**:

D3R Gas Discharge Lamp

D4S (Gas Discharge Lamp)

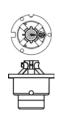
Voltage V	Rated Power W		DU	Article no.
42	35	JEV	1	89901312

#### **D4S**

Bulb

Xenon





Socket Version: P32d-5 Bulb Type:

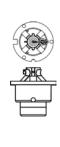
Voltage V	Rated Power W	DU	Article no.
42	35	1	89901314

D4R

Bulb

Xenon





Socket Version:

P32d-6

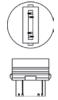
Bulb Type:

D4R Gas Discharge Lamp

Voltage V	Rated Power W		DU	Article no.
42	35	<b>NEW</b>	1	89901319

Bulb





Socket Version: WX2,5x16q Diameter: 26,5 mm Bulb Type: PY27/7W Height: 53 mm

Voltage V	Rated Power W	Bulb	DU	Article no.	
12	27/7		10	89901324	

H15

Bulb





Socket Version:

PGJ23t-1 Bulb Type:

H15

Voltage V	Rated Power W	DU	Article no.
12	55/15	1	89901335

**P13W** 

Bulb





Socket Version:

PG18,5d-1 Bulb Type:

P13W

Voltage V	Rated Power W	DU	Article no.
12	13	1	89901332

**PS19W** 

Bulb







Socket Version:

PG20-1 Bulb Type:

PS19W

Voltage V	Rated Power W	DU	Article no.
12	19	1	89901333



#### PSX24W

#### Bulb







#### Socket Version: PG20-7 Bulb Type: PSX24W

Voltage V	Rated Power W	Light Function	DU	Article no.
12	24	for fog lamp	1	89901334

#### **HY21W**

#### Bulb

#### Halogen







Socket Version: BAW9s Bulb Type: HY21W

Voltage V	Rated Power W	Bulb	DU	Article no.
12	21		10	89901327

#### **RY10W**

Bulb





Socket Version:

BAU15s

Bulb Type:

RY10W

Voltage V	Rated Power W	Bulb	DU	Article no.
12	10		10	89901325

#### **P27W**

Bulb





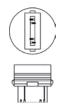


 Socket Version:
 W2,5x16d
 Diameter:
 26,5 mm

 Bulb Type:
 P27W
 Height:
 53 mm

Voltage V	Rated Power W	DU	Article no.
12	27	10	89901310





 Socket Version:
 W2,5x16q
 Diameter:
 26,5 mm

 Bulb Type:
 P27/7W
 Height:
 53 mm

Voltage V	Rated Power W	DU	Article no.
12	27/7	10	89901311

#### Assortment, plastic bulb

Material:

Plastic

Thanks to a range of plastic socket lamps, the most popular types are always available. This saves you valuable time during repair works.



Voltage V		Colour	Quanti- ty	DU	Article no.	
12			60	1	89900206	
Content	Voltage V	Bulb Type	Socket	Version	QU	
Plastic bulb	12	Socket Bulb	B8,3d		5	89901240
	12	Socket Bulb	B8,4d		5	89901284
	12	Socket Bulb	B8,5d		5	89901242
	12	Socket Bulb	B8,5d		5	89901244
	12	Socket Bulb	B8,5d		5	89901275
	12	Socket Bulb	BX8,40	ŀ	5	89901232
	12	Socket Bulb	BX8,40	ŀ	5	89901235
	12	Socket Bulb	BX8,40	t	5	89901272
	12	Socket Bulb	BX8,40	ł	5	89901273
	12	Socket Bulb	BX8,40	ł	5	89901286
	12	Socket Bulb	BX8,50	ł	5	89901270
	12	Socket Bulb	BX8,50	ł	5	89901277

#### Assortment, plastic bulb

Material:

Plastic

Thanks to a range of plastic socket lamps, the most popular types are always available. This saves you valuable time during repair works.



Voltage V		Colour	Quanti- ty	DU	Article no.	
12			90	1	89900207	
Content	Voltage V	Bulb Type	Socket	Version	QU	
Plastic bulb	12	Socket Bulb	B8,3d		5	89901240
	12	Socket Bulb	B8,3d		5	89901282
	12	Socket Bulb	B8,4d		5	89901284
	12	Socket Bulb	B8,5d		5	89901242
	12	Socket Bulb	B8,5d		5	89901244
	12	Socket Bulb	B8,5d		5	89901275
	12	Socket Bulb	B8,7d		5	89901280
	12	Socket Bulb	BX8,40	ŀ	5	89901232
	12	Socket Bulb	BX8,40	t	5	89901235
	12	Socket Bulb	BX8,40	ŀ	5	89901272
	12	Socket Bulb	BX8,40	t	5	89901273
	12	Socket Bulb	BX8,50	t	5	89901270
	12	Socket Bulb	BX8,50	k	5	89901276
	12	Socket Bulb	BX8,50	k	5	89901277
	12	Socket Bulb	BX8,50	t	5	89901283
	12	Socket Bulb	MFHZ BG8-5,	5d	5	89901279
	12	Socket Bulb	MFJF BG8,5-	5,5d	5	89901278

4

### **ELPARTS**



# E-catalogues! Quick, easy, online



herthundbuss.com/en/catalogues

#### Main catalogues



Lighting M HERTH-BUSS





Katalog08EN

Katalog 13EN





Your Herth+Buss partner

Herth+Buss Fahrzeugteile GmbH & Co. KG

Dieselstraße 2-4 ı DE-63150 Heusenstamm

Herth+Buss France SAS

ZA Portes du Vercors, 270 Rue Col de La Chau FR-26300 Châteauneuf-sur-Isère

Herth+Buss Belgium Sprl Rue de Fisine 9 | BE-5590 Achêne

Herth+Buss UK Ltd.

Unit 1 Andyfreight Business Pk Folkes Road, Lye I GB-DY9 8RB Stourbridge

**Herth+Buss Iberica** C/A 44 Poligono de Areta 31620 Huarte Navarra i España



